

# Loans to individuals – France • September 2023

# Housing loan production stands at €9.2bn in September

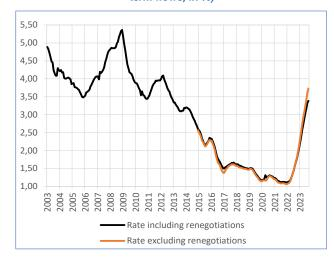
- Seasonally adjusted production of housing loans excluding renegotiations stands at 9.2 €bn in September (after 9.9 €bn in August). The annual growth rate of outstanding housing loans continues to slow (+1.8% in September 2023, after +2.4% in August). However, this growth remains higher than that of our European neighbors.
- The average interest rate on housing loans, excluding fees and insurance, stands at 3.73% in September for new loans excluding renegotiations, up 11 basis points on the previous month, a level still below the average rates charged in other major euro area countries.
- The annual growth rate of outstanding consumer credit stands at +1.9% in September (after +2.4% in August).

#### (Monthly seasonally adjusted new loans in €bn) 40 35 30 25 20 15 10 5 0 2011 2 2012 2 2013 2 2014 2 2010 2015 2016 2018 2019 2009 2017 2020 E U U 2021 2022 Renegotiated housing loans Housing loans excluding renegotiations Housing loans total ••• average 2003 - 2014

Production of new housing loans

## Interest rates on housing loans, all maturities

(Narrowly defined effective rate, average weighted by long and short term flows, in %)



### Production of new loans 🖾 (excluding overdrafts, monthly flows seasonally adjusted (a))

(volumes in €bn, proportion in percentage)	May-23	June-23	July-23	Aug-23 (e)	Sept-23 (f)	Oct-23 (g)
- loans for consumption purposes (b)	5.3	5.6	5.3	5.6	5.5	
- housing loans	14.0	12.9	11.9	11.7	11.2	11.6
of which housing loans excluding renegotiations	12.1	11.2	10.2	9.9	9.2	
- proportion of renegotiation (not seasonally adjusted) in % (c)	13.6	13.5	15.0	15.2	17.6	

#### Interest rates on new loans (narrow defined effective rate, monthly average)

(in percentage)	May-23	June-23	July-23	Aug-23 (e)	Sept-23 (f)	Oct-23 (g)
- housing loans	2.89	3.05	3.17	3.33	3.38	3.48
of which housing loans long term and fixed rates	2.89	3.05	3.17	3.30	3.38	
of which housing loans short term and floating rates	2.85	2.98	3.24	3.95	3.49	
of which housing loans excluding renegotiations	3.08	3.25	3.43	3.62	3.73	3.84
- loans for consumption purposes (b)	5.79	5.85	5.91	5.96	5.97	
- overdrafts for individuals (d)	6.10	6.14	6.22	6.35	6.90	

(a) Parameters for seasonal adjustment are updated each month, taking into account monthly data under review; (b) Excluding revolving loans. Loans for splitted-cost payments (mainly "loans granted on market place" and "extended credit-card credits" are included into consumption loans; (c) Ratio of renegotiated loans on housing loans, both not seasonally adjusted (d) Overdrafts: negative balance of ordinary accounts + commercial credits + factoring + cash credits without fixed repayment schedule (including mobilization of revolving loans). (e) Revised data; (f) Provisional data; (g) Nowcasting Renegotiated loans are loans where at least one of the terms of the initial contract is modified with the active participation of the borrower, giving rise to the declaration of a new contract. They include in particular loans for which the insurance contract has been modified (since February 2022 the Lemoine law authorizes the termination at any time of the borrower's insurance contracts, without any notice period or fees or penalties) even if the other characteristics of the loan remain unchanged.

Publication available on Apple and Android

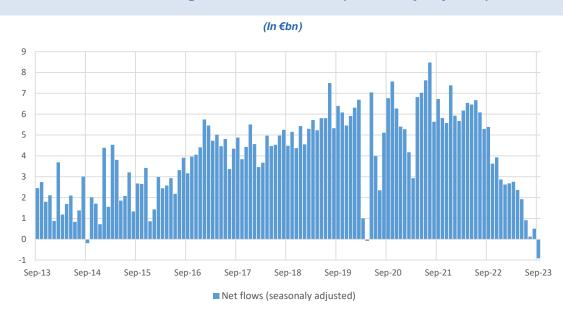




### Outstanding amounts and annual growth rates (without seasonal adjustment)

(Outstanding amounts in €bn, annual growth rate in %)									
	End-of- month level	Annual growth rate							
	Sept-23	July-23	Aug-23	Sept-23	Oct-23*				
Total	1,527	2.8	2.4	1.9	-				
Lending for house purchase	1,293	2.7	2.4	1.8	1.5				
Credit for consumption	204	2.7	2.4	1.9	-				
Other lending	29	5.5	5.6	5.2	-				
(*) Manua atina									

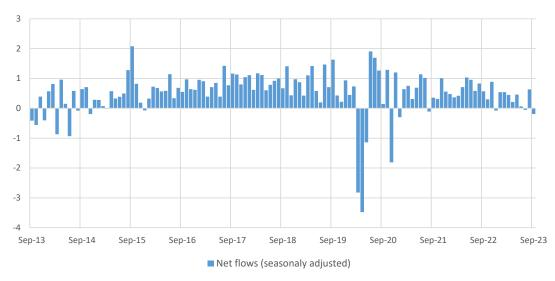
(\*) Nowcasting



#### Net flows of housing loans to individuals (seasonally adjusted)

#### Net flows of credit for consumption (seasonally adjusted)

(In €bn)



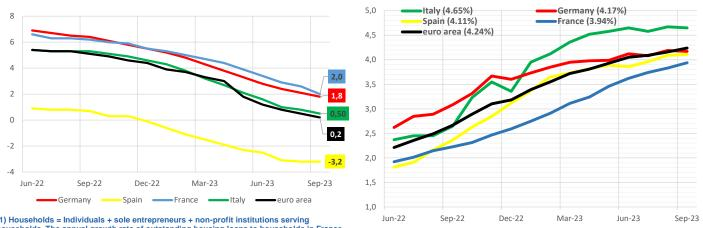
More information on <u>methodology, time series , calendar</u> All statistical time series published by the Banque de France can be accessed on <u>Webstat Banque de France</u> STAT INFO – September 2023 Loans to individuals





Euro area : Annual growth rate of outstanding housing loans to households(1) (in %)





(1) Households = Individuals + sole entrepreneurs + non-profit institutions serving households. The annual growth rate of outstanding housing loans to households in France is +2.0% in September 2023 and +1.8% for individuals alone

#### Euro area: New housing loans (excluding renegotiations) to households, cumulative in €bn



-3-

#### Additional information

Only loans granted to individuals (households excluding sole proprietors and unincorporated partnerships) by resident monetary financial institutions are presented here. The outstanding growth rates are calculated from monthly changes in stocks (including sales and securitization) by correcting from modifications that do not reflect economic changes, especially, the accounting derecognition of loans from the MFI's statistical balance sheet due to write-offs/write-downs. Conversely, exchange rate effects are taken into account without any change for technical reasons. Monthly growth rates are those of new loans agreed, i.e. disbursed. Nevertheless, new loan production represents new loans granted, even when they are not actually disbursed to the borrower, in accordance with the Eurosystem harmonised methodology, which aims to provide the public with an indicator that rapidly reflects changes in loan production. For this reason, the production of new loans differs from monthly changes in outstanding loans. Indeed, on the one hand, outstanding loans are recorded after the effective disbursement of funds and, on the other hand, they are reduced by the amortization of old loans. The weighted average rates and new business volumes are calculated according to the harmonized definitions of the Eurosystem. Published rates are the narrowly defined effective rate (NDER). They correspond to the interest component of the Annual Percentage Rate of Charge (APRC). Renegotiated loans also include external mortgage repurchases.

Low-income households are defined as those with an annual net income before tax of less than or equal to  $\notin 30,000$ .

As of October 1st, 2021, the Banque de France start offering a nowcasting on new business loans and interest rates based on a model which takes into account market conditions (reference interest rate, property transfer duties...) and the past values of the estimated variables. The absolute nowcasting deviation is on average 0.3 billion euros over the long term, i.e. 1.5% of the average gross flow. For interest rates, the absolute deviation is 1 basis point on average.

For the European comparison, the scope of borrowers is extended to households, which includes, in addition to individuals, sole entrepreneurs and non-profit institutions serving households.

