



Bankruptcy Costs and the Design of Preventive Restructuring Procedures

Anne Epaulard¹ & Chloé Zapha²

April 2021, WP #810

ABSTRACT

A European directive requires Member States to give firms access to preventive restructuring procedures. This paper assesses the interest of a procedure distinct from that for insolvent firms. It is based on the French experience, where a preventive procedure has coexisted with the more common restructuring procedure since 2006. The spatial and temporal heterogeneity of the Commercial Courts' decisions allows the identification of the causal impact of the conversion from the preventive procedure to the common one on the firm's survival chances. Using an (almost) exhaustive sample of preventive bankruptcy fillings over 2010-2016, we show that conversion reduces the probability of firm survival by 50 p.p., which corresponds to indirect bankruptcy costs of around 20% of the firm assets. Our interpretation is that the low restructuring rate under the common bankruptcy procedure may alarm some of the firm's stakeholders, especially its customers. This in turn aggravates the firm's difficulties and reduces its chances of restructuring under the common procedure. We provide some empirical evidence to support this interpretation. A distinct preventive procedure helps prevent this spiral.³

Keywords: Corporate Bankruptcy; Costs of Bankruptcy; Law and Economics; Preventive Restructuring.

JEL classification: G33, K22

Working Papers reflect the opinions of the authors and do not necessarily express the views of the Banque de France. This document is available on <u>publications.banque-france.fr/en</u>

¹ France Stratégie and Université Paris-Dauphine, <u>anne.epaulard@dauphine.psl.eu</u>

² Banque de France and Université Paris-Dauphine, <u>chloe.zapha@banque-france.fr</u>

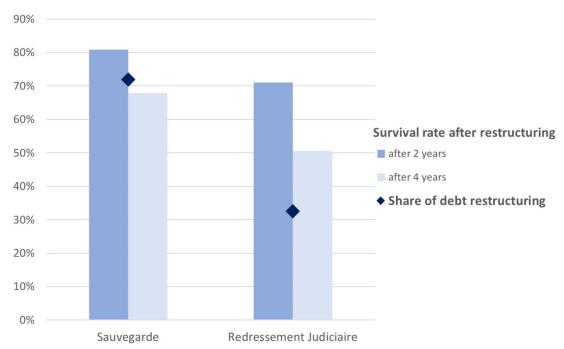
³ Acknowledgments and disclaimer: A previous version of this paper circulated under the title "Using Heterogeneity in Commercial-Court decisions of Measure the Indirect Costs of Bankruptcy Filing in France". We thank Governance Analytics PSL for their help in exploiting the BODACC database and the CNAJMJ for sharing their database with us. This work is supported by a public grant overseen by the French National Research Agency (ANR) as part of the "Investissements d'avenir" program (reference: ANR-10-EQPX-17 Centre d'accès sécurisé aux données CASD). This paper has benefited from discussions with professionals involved in either the judicial process for bankruptcy procedures or its regulation in France. These include Christophe Basse, Guy Lalanne, Jerôme Mandrion, Julien Rosier and Christophe Thevenot. We are grateful to Christophe Cahn, Eve Caroli, Jens Dammann, Clement Dherbecourt, Miguel García-Posada Gómez, Fernando Gómez, Claire Lelarge, Alessandro Melcarme, Gianluca Orefice, Aude Pommeret, Jean-Luc Schneider, David Sraer and Marianne Verdier for insightful comments and discussions. We also thank seminar participants at the Banque de France internal seminar, the 18th Journées Louis-André Gérard-Varet of the Aix-Marseille School of Economics, the Nanterre International Meeting in Law and Economics, Paris-Dauphine University, University of Paris II Panthéon-Assas, the 2019 German Law & Economics Association conference, the 2019 Spanish Association of Law and Economics conference and the 2019 French Economic Association meeting. The opinions and conclusions expressed herein are solely those of the authors and do not represent the policy or opinions of the Banque de France, France Stratégie or any agency of the French government.

NON-TECHNICAL SUMMARY

In 2019, an EU directive invited Member States to introduce into their commercial laws a court-supervised preventive procedure for businesses. The rationale for preventive restructuring is that the sooner a firm's difficulties are addressed, the greater its chances of survival. There are two ways of introducing a preventive procedure into commercial law: one can either just extend existing bankruptcy procedures to allow firms that are on the verge of insolvency to file for it — as is the case in US Chapter 11 — or create a specific procedure exclusively for these firms.

In this paper, on the basis of an empirical analysis on the French experience, we argue that it might be more efficient to create a specific procedure, notably if the existing bankruptcy procedure entails low survival rates. The reason is that the specific procedure would serve as a signal for stakeholders that firms allowed to file for it are in a relatively better financial situation than firms entering the regular bankruptcy procedure. That would help reduce indirect bankruptcy costs and thus preserve the survival chance of these firms.

Main outcomes of the Sauvegarde and RJ procedures



Note: this figure shows the share of debt restructuring and survival rate after restructuring for firms that initially filed for Sauvegarde or RJ between 2010 and 2016.

Sources: Bodacc. Authors' calculations.

To conduct our analysis, we take advantage of the coexistence in France of two court-supervised debt-restructuring bankruptcy procedures: the Redresssement Judiciaire (RJ) for insolvent firms, and the "Sauvegarde" procedure available since 2006 to firms that are not yet insolvent. These two bankruptcy procedures yield radically different results in terms of the success of debt restructuring. We use the fact that commercial courts convert some cases from the "good" bankruptcy procedure (Sauvegarde) to the "not as good" one (RJ) to identify the reduced restructuring chances associated with conversion to RJ. Our identification strategy relies on the heterogeneity in the Court conversion rates resulting from dfference in interpretation of the law, as the exact trigger for conversion may be interpreted

differently across courts and over time. This heterogeneity remains substantial even when we control for local firm characteristics and economic conditions. Our empirical results suggest that conversion to RJ reduces the chance of debt restructuring by 50 percentage points, which correspond to about 20% of the total book asset value of the firm.

Coûts de la faillite et efficacité des procédures de restructuration préventive

RÉSUMÉ

Une récente directive européenne invite les États membres à la mise en place de procédures de restructuration préventive dans leur droit commercial. Ce papier évalue l'intérêt d'implémenter une procédure distincte de celle qui existe pour les entreprises insolvables. Il s'appuie sur l'expérience française caractérisée par la coexistence, depuis 2006, d'une procédure préventive (la sauvegarde) avec une procédure de restructuration plus courante (le redressement judiciaire, ou « RJ »). L'objectif est d'isoler, pour deux entreprises à la situation initialement similaire, l'effet de réputation associé au RJ par rapport à la sauvegarde. L'hétérogénéité spatiale et temporelle des décisions des tribunaux de commerce permet d'identifier l'impact causal (exogène aux caractéristiques de l'entreprise) du passage de la sauvegarde au RJ sur les chances de survie de l'entreprise. En utilisant un échantillon (presque) exhaustif des ouvertures de sauvegarde sur la période 2010-2016, nous montrons que la conversion en RJ réduit la probabilité de survie de l'entreprise de 50 p.p., ce qui correspond à des coûts indirects associés à la faillite d'environ 20% de la valeur de l'entreprise. Notre interprétation, appuyée par des preuves empiriques, est que le faible taux de réussite du RJ peut alarmer certaines des parties prenantes de l'entreprise, en particulier ses clients. La procédure préventive de sauvegarde permet donc de prévenir une spirale auto-réalisatrice souvent présente en RJ.

Mots-clés : faillite des entreprises ; coûts de la faillite ; droit et économie ; restructuration préventive.

Les Documents de travail reflètent les idées personnelles de leurs auteurs et n'expriment pas nécessairement la position de la Banque de France. Ils sont disponibles sur <u>publications.banque-france.fr</u>

Pioneer in online sales, Pixmania files for Sauvegarde

Le Monde – October 27, 2015

Pixmania soon in Receivership

Le Monde – January 6, 2016

Pixmania in Receivership: don't order anymore!

Le Monde – January 26, 2016

1 Introduction

In 2019, an EU directive invited Member States to introduce into their commercial laws a court-supervised preventive procedure for businesses.¹ The rationale for a preventive procedure is that the sooner a firm's difficulties are addressed, the greater its chances of survival. This EU initiative reflects a recent general interest in preventive procedures, as exemplified by the recent OECD study in which the existence of a preventive procedure is considered as a good idea.²

There are two ways of introducing a preventive procedure into commercial law. One can either just extend existing bankruptcy procedures to allow firms that are on the verge of insolvency to file for it – as is the case in US Chapter 11 – or create a specific procedure exclusively for these firms. In this paper, on the basis of an empirical analysis on the French experience of the preventive procedure introduced in 2006, we argue that if the existing bankruptcy procedure entails low survival rates for firms, it might be more efficient to create a specific procedure. The reason is that the specific procedure would serve as a signal for stakeholders that firms allowed to file for it are in a relatively better financial situation than firms entering the regular bankruptcy procedure. That would help reduce indirect bankruptcy costs and thus preserve the survival chance of these firms.

¹cf. https://eur-lex.europa.eu/legal-content/EN/TXT/PDF/?uri=CELEX:32019L1023

²McGowan M.A. et Andrews D. (2018), "Design of insolvency regime across countries," OECD Economic Department Working Paper, 1504.

It is well known that firms usually prefer out-of-court restructuring as it better preserves their reputation vis-a-vis not only their creditors and suppliers, but also their clients and employees. Yet, out-of-court restructuring is not always possible, as it generally requires consensus amongst creditors involved in the restructuring process, and restructuring agreements cannot be extended to other creditors. Also, out-of-court restructuring can suffer from coordination problems amongst creditors (see Morris and Shin (2004)). For firms that are already insolvent, the usual path is to file for bankruptcy. Once the firm files for bankruptcy, its financial difficulties are exposed and its reputation suffers. The firm has then to convince its clients, trade creditors, employees and suppliers to carry on doing business with it. Costs associated with reputational losses are part of the indirect costs of bankruptcy.³ A bankruptcy procedure specific to fragile but still solvent firms might reduce reputational losses and better preserve survival chances. This is all more the case given that the usual bankruptcy procedure has low survival rates.

To test the hypothesis that a specific procedure better preserves survival chances, we take advantage of the coexistence in France of two court-supervised debt-restructuring bankruptcy procedures: the Redresssement Judiciaire (RJ) for insolvent firms, and the "Sauvegarde" procedure available to firms that are not yet insolvent. These two bankruptcy procedures yield radically different results in terms of the success of debt restructuring (see Figure 1). We use the fact that Commercial Courts convert some cases from the "good" bankruptcy procedure (Sauvegarde) to the "not as good" one (RJ) to identify the reduced restructuring chances and survival rate associated with conversion to RJ. The identification strategy also relies on the heterogeneity in the Court × Year conversion rates. We apply our identification strategy to an (almost) exhaustive sample of Sauve-

³In addition to lost sales and profit, these indirect costs arise due to inter- or intra-group conflicts of interest, asymmetric information, hold-out problems, higher operating costs, and the ineffective use of management time (Altman (1984), Opler and Titman (1994), Bris et al. (2006), Almeida and Philippon (2007)). These indirect costs are difficult to measure, but are commonly viewed in the literature as being substantial, at up to 20% of firm asset value (e.g. Andrade and Kaplan (1998), Bris et al. (2006), Hotchkiss et al. (2008), Davydenko et al. (2012)).

garde bankruptcy filings in France over the 2010 - 2016 period, their outcomes up to December 2018, and their survival up to May 2020.

Two bankruptcy procedures The main bankruptcy procedure available to French firms seeking a debt-restructuring deal with their creditors is known as the Redressement Judiciaire (RJ). In its current form, it dates from 1985. In many dimensions the RJ is similar to the US Chapter 11 procedure, differing only in that only firms that are already in a precarious financial situation can (and must) file for it, or be liquidated. Depending on the economic situation, between 30,000 and 50,000 firms enter an RJ each year. After an observation period that can last for up to 18 months, the firm either reaches an agreement with its creditors to restructure its debt or is liquidated. This bankruptcy procedure has a low firm-survival rate. In the dataset we construct, of all initial RJ filings in France over the 2008 - 2016 period (and their outcomes up to December 2018 and survival up to May 2020), only around 30% of firms entering RJ manage to restructure their debt, with the others being liquidated. Creditors recovery rates are much lower when the firm is liquidated than in RJ.⁵

In 2006, a new court-supervised bankruptcy procedure, called Sauvegarde (Safeguarding) was introduced into French commercial law. This new procedure aims to give firms time to restructure their debts and business before they reach the poor financial situation that triggers RJ filing. Although most of the law's provisions in this bankruptcy procedure are similar to those for RJ, Sauvegarde has better results: in our dataset, around 65% of firms filing for Sauvegarde manage to restructure their debts. This higher restructuring rate is a consequence of the better financial situation of Sauvegarde filers; it might

⁴When liquidated, the firm's assets are either sold to a single buyer with the aim of keeping the firm as a going concern (potential buyers compete by sending bids to the Court, which then chooses among them), or put on the market as the firm is wound down.

 $^{^5}$ Data on the recovery rates for creditors are difficult to find. Blazy et al. (2018) calculate that, in a small sample of 264 cases opened in the Paris Commercial Court, the recovery rates in liquidation are as low as 34.9% for secured creditors and 5.0% for unsecured creditors, as compared to 75.5% and 73.1% respectively in continuation.

also reflect pro-active managers who are willing to act early to solve their firms' financial difficulties. Differences in outcome could also reflect that some or all stakeholders evaluate the Sauvegarde procedure in a more positive way than RJ, as discussed below. They might also results from the fact that judges and administrators see their role differently in Sauvegarde than in RJ. Notably, administrators that are not mandatory in Sauvegarde for small firms, could have a pro-liquidation bias.

The role of a bankruptcy announcement on stakeholders' behavior As early as 1984, Altman highlighted that a bankruptcy filing can trigger changes in the behavior of clients, who become reluctant to deal with a firm in bankruptcy. This results in lost sales and profits. There is indeed some empirical evidence that the behavior of customers changes after a bankruptcy announcement. In the automotive industry, Hortaçsu et al. (2013) shows that after a car manufacturer files for bankruptcy, the price of its cars falls in the second-hand market. Empirical literature has also shown that firms in bankruptcy respond to the threat of a drop in demand for their product by reducing their price (Borenstein and Rose (2020), Ciliberto and Schenone (2012), Phillips and Sertsios (2013)). This supports the idea that what is at stake after a bankruptcy filing is not only the goodwill of creditors but also the demand for the product of the firm. Indeed, the communication of firms filling for bankruptcy often aims at reassuring the firm's customers⁶ more than its creditors (who already have all the information, and whose coordination is ensured by the court).

In the same vein, the announcement of the conversion of a case from one bankruptcy procedure to the other can trigger changes in the behavior of some or all of the firm's stakeholders. This can be illustrated by the way newspapers report on bankruptcy procedures. An extreme example is that of Pixmania, a French e-commerce company founded

⁶For example, Altman (1984) points to the efforts made by Chrystler's management to maintain public confidence in the firm's ability to continue after it filed for bankruptcy.

in 2000, that filed for Sauvegarde in 2015. On October 27, 2015, the French newspaper Le Monde ran a short article with a somewhat flattering title, "Pioneer in online sales, Pixmania is placed in safeguard procedure." This short article highlights that the aims of the court-appointed Administrator is to "assist management in the implementation of a new operating model designed to make the firm profitable on a sustainable basis." On January 6, 2016, the same newspaper ran a short article about the likely conversion of the case to RJ. Then on January 26, after some consumers reported not receiving their orders, it ran a new article with the alarming title, "Pixmania in RJ: don't order anymore!". Delays in shipments happen all the time, but in the case of Pixmania, the fact that the company was in RJ triggered an overreaction by the newspaper... and maybe the clients of the firm. In any case, Pixmania didn't restructure its debt and was liquidated.

To better understand the role of reputational losses on survival chances, one can consider that there are two types of stakeholders in firms in a Safeguard procedure: stakeholders for whom Commercial Court decisions do not provide new information (the main creditors and main suppliers, who are directly involved in the restructuring process) and stakeholders for whom Commercial Court decisions may bring additional information on the firm's financial situation (clients, potential clients, potential suppliers, and even employees in some cases). The first category of stakeholders are aware of the overall financial situation of the firm in Sauvegarde, and conversion to RJ is unlikely to trigger a change in their behavior. This is less true for the second type of stakeholders, who do not likely follow the day-to-day financial situation of the firm. While filing for Sauvegarde appears quite benign to them (which is supported by the high rate of restructuring in Sauvegarde), conversion to RJ (a procedure with low restructuring rates) may sound alarming. These seconde type of stakeholders may decide to stop contracting with the firm altogether, no matter its actual financial situation. This may turn out to be a self-fulfilling prophecy that further worsens the firm's situation and thus reduces its chances

of restructuring.

Identification strategy To measure the impact of RJ on restructuring, we rely on the fact that a significant share of Sauvegarde cases are subsequently converted into RJs by Courts, as was the case for Pixmania. This allows us to use data only on bankruptcy cases that started as Sauvegarde, thus avoiding the selection bias associated with Sauvegarde filing relative to RJ filing. The Court can convert a Sauvegarde case to an RJ if the assessment of the firm's financial situation reveals that it is already insolvent or on the verge of insolvency. However, the exact trigger for conversion may be interpreted differently across Commercial Courts and over time. In our sample, 14.2% of Sauvegarde cases that were opened over the period 2010 - 2016 were subsequently converted into RJ. We find considerable heterogeneity in this yearly conversion rate over the 134 French Commercial Courts, ranging from 0% to 100%; this gap remains substantial even when we control for local firm characteristics and economic conditions. Part of this heterogenity may come from the turnover⁷ of lay judges⁸. We use this heterogeneity in Court \times Year conversion rates to construct an instrument to identify the impact of conversion on the probability of successful debt-restructuring. It is important to note that the firm's assignment to a Commercial Court is based on the location of the firm's headquarters. This prevents firms from forum-shopping. This also means that given administrative boundaries, some firms are not assigned to the closest Commercial Court. We draw on this fact to confirm that it is the firm's assigned Court rather than the one closest to it that matters, in order to rule out any concern that results are driven by local economic conditions.

⁷Commercial Court judges in France are non-professional, elected from among local business leaders and executives for limited terms. There is a partial yearly turnover in these lay judges.

 $^{^8{}m See}$ also Iverson et al. (2019) for the role of judges' experience in the outcome of bankruptcy procedure.

Results Overall our empirical results suggest that conversion to RJ reduces the chance of debt restructuring by 50 percentage points. It also reduces by 40 percentage points the survival rate of firms at the five-year horizon. The exclusion-restriction is validated by checking that the probability of reaching a debt-restructuring agreement for firms that enter RJ directly is not correlated with the instrument. Additional results suggest that firms in sectors that are more likely to suffer from reputational losses once converted, are indeed more impacted by conversion. In addition, we carry out various robustness checks, none of which affect the results. A back-of-the-envelope calculation based on our results suggests indirect costs associated with RJ of about 20% of the total book asset value of the firm.

The remainder of the paper is organized as follows: Section 2 presents the two French bankruptcy procedures and our original dataset. Section 3 discusses the heterogeneity of Commercial Courts in France, and Section 4 then presents the identification strategy and the first-stage results. Section 5 contains our main econometric results, a discussion of their implications, and the robustness checks. Lastly, Section 6 contains our conclusions.

2 Bankruptcy Procedures in France and Their Outcomes

2.1 Bankruptcy procedures

There are two different procedures for a firm seeking Court-supervised debt restructuring in France: Sauvegarde and RJ. The main difference between the two is the extent of the financial difficulties that the firm faces. An insolvent firm has access to RJ, while a firm that is not (yet) insolvent, but can prove that it is facing serious financial problems, has access to Sauvegarde. Table 1 summarizes the main features of the two procedures, both

of which resemble the US Chapter 11 bankruptcy procedure.⁹ In addition to these two procedures there exists a standard liquidation procedure (akin to US Chapter 7).

The RJ procedure

French commercial law is such that a firm that cannot meet its payment obligations is considered insolvent if these are not covered by its liquid assets. Unless it starts an out-of-court restructuring, an insolvent firm has to file for an RJ within 45 days to start a debt-restructuring process with its creditors. In practice, some insolvent firms do not respect this 45-day limit, and here the firm's creditors, as well as the Court itself, can bring the case before the Court to trigger an RJ. Insolvent firms can also file directly for liquidation.

Once the firm files for RJ, it is protected from its creditors and the payments of interest and principal are suspended. The firm also has access to a loan to pay up to three months of wage arrears to its employees. There is a six-month observation period to assess the financial situation of the firm. During this period a Court-appointed Receiver is in charge of establishing the list of the firm's liabilities. The Court also nominates an Insolvency Administrator to monitor the firm's day-to-day operations, notably all of its financial transactions as well as some major restructuring decisions (firing employees, selling assets, etc.). The Administrator can also prevent the firm's manager from undertaking actions that would reduce the firm's asset value. The Administrator and the Receiver negotiate with creditors to establish a debt-restructuring plan. The observation period can be renewed twice, and so lasts for a maximum of 18 months. At any time during the observation period, the Court can accept (or reject) a debt-restructuring plan negotiated

 $^{^9}$ For additional comparisons between American and French bankruptcy procedures, see Plantin et al. (2013).

¹⁰This scheme is funded by a mandatory contribution based on each private firm's wage bill. At the macro level, the contribution rate is adjusted so as to keep the fund balanced. Since July 2017, this rate has been 0.15%.

with creditors. The typical plan is a mixture of debt-rescheduling (up to a 10-year horizon) and a haircut (if, given the option, some creditors prefer an immediate partial payment to settle the final balance, over rescheduling). If the situation deteriorates further during the observation period and/or there is no hope of reaching an agreement with creditors, the Court can decide to liquidate the firm. Liquidation can take two forms. In the most abrupt form, the firm's assets are sold on the market, with the proceeds going to the firm's stakeholders according to priority rules (with employees having the highest priority for unpaid wages). A smoother form of liquidation consists in the opening of a bidding process for all or part of the firm's assets and some or all of its employees, with the view to keeping at least part of the firm as a going concern. The Court receives bids from potential buyers and chooses amongst them. If there are no buyers, or if the Court rejects all of the offers, the firm ceases operations, its assets are sold, and stakeholders are reimbursed according to the same priority rule as above.

The Sauvegarde procedure

In 2006, in order to allow earlier debt-restructuting, a new bankruptcy procedure was introduced in French commercial law, ¹¹, known as the Sauvegarde procedure. Firms can file for Sauvegarde if they are not (yet) insolvent, but face financial difficulties that they consider impossible to overcome without debt-restructuring. After a rapid background check of the firm's financial situation, the Court accepts (or rejects) the Sauvegarde filing. Sauvegarde filing can be rejected if the firm appears to already be insolvent (in which case an RJ procedure is opened) or, on the contrary, if the Court considers that the financial situation does not require debt-restructuring.

Once the Sauvegarde filing is accepted by the Court, the steps are quite similar to that of the RJ procedure: the proceedings are public, ¹² the six-month observation period

¹¹The Bankruptcy Protection Act of July 26, 2005 came into force on January 1, 2006.

¹²All openings of bankruptcy procedures (Sauvegarde, RJ and Liquidation), as well as all of the main

is twice-renewable, and the Court appoints a Receiver. The Court can also appoint an Administrator, and is required to do so for the largest firms (in RJ, the Court appoints an Administrator regardless of firm size). The role of the Administrator is less important in Sauvegarde than in RJ: he or she only assists the manager and cannot make decisions without the consent of the manager, whereas he or she can in RJ. An important difference between the Sauvegarde and RJ procedures is that in Sauvegarde the firm does not have access to a loan from the insurance scheme to pay for wage arrears. Table 1 summarizes the main features of the two procedures.

Conversion from Sauvegarde to RJ

As stated by the law, the Court can convert a Sauvegarde case into an RJ at any moment in time during the observation period if the assessment of the financial situation reveals that the firm was already insolvent at the time it filed for Sauvegarde, has become insolvent, or is currently on the verge of insolvency. The Court will consider conversion at the request of the Administrator, the Receiver, the Public Prosecutor's Office, or (since September 2014) the firm itself. Up to July 2014, the judge him- or herself could carry out this conversion.

Discussions with various bankruptcy-procedure stakeholders have led us to hypothesize that, in practice, there are (at least) three different situations that can potentially trigger a conversion decision. In the first, a careful examination of the firm's financial accounts, often with the help of Chartered Accountants appointed by the Court, raises doubts that the firm was still solvent at the time it filed for Sauvegarde. In the second situation, the firm runs out of cash during the observation period and defaults on the financial obligations it contracted after filing for Sauvegarde. In addition to these two situations, which fit the wording of the law fairly well, a third situation was once Court decisions during the procedures, are available in a daily publication that has appeared online since 2008.

mentioned during our discussions with stakeholders: the Court may consider that the measures being taken by the debtor are endangering the firm. The Court then converts the case to an RJ so as to appoint an Insolvency Administrator of its choice to run the company. It is worth noting that the conversion of Sauvegarde to RJ does not grant access to a loan to pay for wage arrears (whereas direct RJ entry does).

2.2 Data and bankruptcy-procedure outcomes

The data used here come from bankruptcy filings contained in the *Bulletin Officiel d'Annonces Civiles et Commerciales* (BODACC), provided by the registry offices of the Commercial Courts. This information is public and has been available in electronic form since January 2008, in the form of one electronic file per business day. We constructed a dataset of all bankruptcy filings in France over the 2010 - 2016 period and followed their outcomes up to December 2018 and their survival up to May 2020. Our dataset contains 324,748 filings: 48,070 Sauvegarde filings, 96,105 RJ filings, and 220,573 direct liquidations. We are able to follow up on 7,927 Sauvegarde cases (98%) and 95,017 RJ cases (99%), which constitute our initial sample. By definition, there is no follow-up for liquidations. From BODACC, we are able to gather information on the firm's address, the Commercial Court in charge of the case, the dates of filing, and the subsequent main judgments by the Court (renewal of the observation period, agreement on debt-restructuring with creditors, liquidation, etc.). We can notably identify the Sauvegarde cases that are converted to RJ.

We restrict the sample of Sauvegarde-filing firms so as to exclude firms which were liquidated within six months after their filing. This allows us to eliminate obvious errors

¹³See https://www.data.gouv.fr/fr/datasets/bodacc/.

¹⁴These numbers are below those reported by Altares, a privately-owned company that produces statistics on bankruptcy filings in France. Our sample is restricted to Commercial Courts. As such, it excludes bankruptcy filings from farmers, the self-employed, and professional practices. It also excludes Courts in three French metropolitan *Départments* as well as overseas territories (see footnote 19).

in the orientation of firms between procedures (restructuring vs. liquidation) and to concentrate our work on firms with reasonable chances of restructuring.¹⁵

We complement these data with firm economic and financial information from the balance sheets and income statements made available by INSEE, the French Statistical Office, over the 2009 - 2015 period. This provides us with the last available information on each firm before it filed for bankruptcy, including data on the number of employees, total assets and their structure (financial, tangible, and intangible), total debt and its structure (banks, suppliers, and other), interest payments, total sales, operational income, industry, age, legal status, and so on. After matching, our final sample contains 5,678 Sauvegarde cases, 805 (14.2%) of which were converted to RJ, and 66,849 RJ filings, of which 39,565 were voluntary filings (with the others triggered by either creditors or the Court itself¹⁶).

Summary statistics

Table 2 presents a breakdown of the number of Sauvegarde filings in our final sample per year over 2010 - 2016. The number of filings increased steadily up to slightly over 900 cases per year until 2013, stabilized in 2014, and then fell below 800 in 2016. Over the period 2010 - 2016, Sauvegarde filings represent between 10.7% and 13.3% of court-supervised reorganisations. The vast majority of court-supervised reorganisations are RJ procedures.

The outcomes of the Sauvergarde procedure are summarized in Table 3. In the full sample over the 2010 - 2016 period, 69.7% of Sauvegarde-filing firms manage to restructure their debt with their creditors (column (1)), against 27.3% only for RJ-filing firms (column

 $^{^{15}}$ This operation removes 656 Sauvegarde-filing firms from our sample. We thank Claire Lelarge for this suggestion.

¹⁶The information regarding the nature of the RJ filing is provided by the Conseil National des Mandataires Judiciaires et Administrateurs Judiciaires, an association of Court-appointed Receivers and Insolvency Administrators.

(5)). From this point of view, the Sauvegarde procedure has a higher percentage of restructuring deals than US Chapter 11.¹⁷

In our final sample over 2010 - 2016, 71.9% of the firms filing for Sauvegarde restructured their debt, a figure higher than that of RJ. 80.9% of the firms that reached a deal with their creditors in Sauvegarde are still operating two years after the deal, while this is the case for 71.1% of RJ firms. When we look at the survival rate after filing for bankruptcy, irrespective of whether the firms reached a debt-restructuring agreement, 60.6% of Sauvegarde-filing firms are still alive three years into the procedure, against 23.9% for RJ-filing firms. These numbers do not, however, necessarily prove the superiority of Sauvegarde over RJ, as firms entering these two bankruptcy procedures do not start with the same level of financial distress. By design, firms filing for Sauvegarde have less-severe financial problems than those filing for RJ. They may also have unobservable characteristics distinguishing them from those filing for RJ, that affect the outcome of the bankruptcy procedure: being more proactive, or having a better-informed management. Our identification of the effect of RJ will thus examine the fate of firms that initially filed for Sauvegarde and were subsequently converted into RJ by the Court.

Amongst the Sauvegarde filings, 14.2% were subsequently converted into RJ. For firms whose Sauvegarde filings were converted into RJ, the probability of reaching a debt-restructuring agreement with their creditors is 23.2%, a rate lower than that for voluntary RJ filings (41.2%), and much lower than that of firms whose Sauvegarde filings were not converted into RJ (79.9%). For firms that manage to restructure their debt, the two-year survival rate for firms converted to RJ is 84.4%, slightly higher than for cases that remained in the Sauvegarde procedure up to the end (80.8%), but the difference is not statistically different from zero. The analogous four-year survival rates are 60.6% and 68.2% respectively. The unconditional survival rates, however, three and five years after

 $^{^{17} \}rm Bernstein$ et al. (2019b) note that in their large sample, around 40% of Chapter 11 cases were converted to liquidation.

filing for Sauvegarde, are respectively 67.4% and 53.2% for firms whose Sauvegarde filings were not converted to RJ, and 19.9% and 14.4% exclusively for firms whose Sauvegarde filing were converted to RJ. These differences are statistically significant are the 1% level.

Regarding the financial and economic situation of our sample firms, those whose Sauvegarde filings are converted into RJ are on average older than the firms whose Sauvegarde filings are not (13.6 versus 11.7 years old), have more supplier debt (29.4% of their total debt vs. 25.7%), lower fixed assets (49.3% of their total assets vs. 55.4%) and are more likely to be labelled as "zombies" (66.1% vs. 56.5%). A simple test of the equality of means reveals that these differences are statistically different from zero (see column (4) of Table 3).

3 Heterogeneity in Commercial-Court Decisions

3.1 Commercial Courts and lay judges

There are currently 134 Commercial Courts and 28 Courts of Appeal spread out over France.¹⁹ There is at least one Commercial Court in each of the 95 *Départements*, with some *Départements* having two or even three. These Courts deal with bankruptcy proceedings for companies and commercial disputes, with the former representing 20% of the cases they hear. In bankruptcy hearings, the firm is assigned to a Court according to the firm's headquarters' location, and there is no possibility of forum shopping by either the firm or its creditors. Note that, given administrative boundaries, firms are not

¹⁸We label a firm as a "zombie" if its financial obligations were greater than its operational income the year before the filing. Our definition is slightly different from that used by the OECD (see Adalet McGowan et al. (2017)), for which "zombie" firms are over ten years old with financial obligations greater than operational income for over three consecutive years.

 $^{^{19}}$ While French commercial law does not differ from one Court to another, we exclude some parts of France from our research: the Courts in three $D\acute{e}partements$ (Moselle, Haut-Rhin and Bas-Rhin) as, for historical reasons, they operate somewhat differently from Courts in the rest of the country, and overseas $D\acute{e}partements$ and Territories for the same reason. Esquerré (2019) shows that Courts in Alsace-Moselle deal differently with bankrupt firms.

necessarily assigned to the closest Commercial Court, a fact that we will exploit later for identification purposes.

There are around 3,000 commercial lay judges. These are chosen from among business leaders and executives and elected by them. Judges are unpaid volunteers; they sit only one or two half-days per week, and carry on with their normal business activities the rest of the time. For obvious reasons, they cannot work on cases related to their own businesses. Each judge is initially elected for a two-year term, and can then be re-elected three times for a four-year term (for a maximum service of 14 years). There is one election per year at the Court level, and the terms start in early January. There is thus regular turnover amongst judges. Judges elect from amongst their number the President of the Court as well as two vice-presidents for a four-year term that is not renewable. Judges receive legal training both after being chosen and during their term of office. A typical hearing involves more than one judge, as Courts are organized by chambers. Each case is allocated to a specific judge²⁰, but decisions are taken by the judges of the chamber by consensus.

3.2 Heterogeneity

Our identification strategy, which we present in Section 4, is based on the observation that while French bankruptcy law is national, its interpretation can differ from one Court to another, and over time. This is especially true for the conversion decision from Sauvegarde to RJ, which is based on the notion of insolvency or "closeness to insolvency." Here insolvency means that short-term debt is greater than the firm's liquid assets. There is some room for interpretation of the firm's financial situation, as not only the valuation of the firm's liquid assets but also the meaning of "close to insolvency" can differ from one Court to another (depending, for example, on their Chartered Accountants). In addition,

²⁰Note that the name of the judge to whom the case is assigned is not available in our database.

the Courts' interpretation of the law may vary by place and over time, notably because of the regular arrival of inexperienced judges. Iverson et al. (2019) show that, in the United States, the outcome of bankruptcy procedures varies with the judges' experience. Our instrument relies on these heterogeneities, which we discuss below.

Court heterogeneity

There is great heterogeneity amongst Commercial Courts, both in terms of their size and the outcomes of their procedures. Regarding heterogeneity in Court size, Table 4 shows that, over the 2010 - 2016 period, on average around 2,414 new bankruptcy cases (direct liquidations, RJs and Sauvegardes) were opened, with the smallest Court registering only 273 cases and the largest one almost 20,000. The smallest Court has only nine judges and the largest 180. The share of Sauvegarde filings amongst restructuring filings (that is, excluding direct Liquidations) is on average 8.1% but with considerable variation, with one Court registering 32.6% Sauvegardes. Regarding outcomes, heterogeneity between Courts is larger for Sauvegardes than for RJs. The average Court reaches a restructuring deal in 57.9% of its Sauvegarde cases, with a range from 20% to 93%. This range is much narrower for RJs, at 15% to 48% with a mean of 31%. The share of Sauvegarde cases converted to RJ is also heterogeneous across Courts, with a range from 0 to 50%. This is depicted in Figure 2, which maps the average conversion rate of Courts over the 2010 -2018 period. High conversion rates (over 21.7%) are found everywhere, North and South, East and West, and do not necessarily correspond either to large cities or rural areas. For example, Toulouse and Lille have amongst the highest conversion rates (a 29% and 28%) share of cases converted, respectively) while other large cities like Bordeaux and Paris are in the second quartile (with figures of 19% and 13% respectively). Looking at rural areas,²¹ it is striking that two adjacent jurisdictions that deal with the same type of firms,

²¹Farmers' bankruptcies are not included in our sample as they are dealt with in specific Courts.

Cahors and Aurillac, have very different conversion rates (5% and 36% respectively). The same applies to the Courts in Montauban and Albi in the South-West of France (3% and 29% respectively), which are mid-sized cities in the greater periphery of Toulouse.

Time variation within Courts

There is not much variation over time in Court size, measured as either the number of Judges or the number of bankruptcy-case openings. There is much more time variation within Courts in other indicators, notably in the decisions to convert Sauvegarde cases into RJ. The variation in conversion rates within courts actually explains 80% of the total variance in the Court × Year conversion rates. This heterogeneity within courts can be the result of the overall or local economic situation, the regular turnover in lay judges, or other potential unobservable factors.

4 Identification Strategy

Our identification strategy builds on a number of empirical studies using heterogeneity in judicial decisions as an instrument to measure the impact of decisions. For example Bernstein et al. (2019a) and Bernstein et al. (2019b) use the judicial conversion rate of Chapter 11 cases to Chapter 7 to explain the reallocation of assets and bankruptcy spillovers. In a different field, Maestas et al. (2013) use examiner heterogeneity in granting disability benefits to measure the impact of receiving these benefits on labor supply. Their identification strategies are based on the random allocation of judges or examiners to cases. Unlike these contributions, we do not have data on judges but only on Commercial Courts, and the allocation of bankruptcy cases to Courts is not random, as it depends on the location of the firm's headquarters. To ensure that our strategy is valid, we carry out a number of empirical tests to show that the experiment approaches random assignment

once we control for firm-specific characteristics.

4.1 Empirical design

To measure the impact of RJ compared to that of Sauvegarde, we focus on firms that initially filed for Sauvegarde and exploit the fact that a significant fraction of Sauvegarde cases (14.2%) are subsequently converted into RJ by Courts. This allows us to eliminate the unobservable characteristics of firms that file for Sauvegarde as compared to RJ.

Following Bernstein et al. (2019b), our model specification is:

$$Y_{i,j,t'} = \alpha + \beta \cdot Conversion_{i,j,t'} + \gamma_1 X_{i,t} + \mu_{s,t'} + \mu_j + \epsilon_{i,j,t'}$$

$$\tag{1}$$

Here $Y_{i,j,t'}$ is the dependent variable, the probability that firm i assigned to Court j restructures its debt, with t' the year at the end of the observation period, which we will refer to as the judgment year. $Conversion_{i,j,t'}$ is a dummy for the Sauvegarde case i having been converted to RJ at t' in Court j. We wish to estimate β , the effect of RJ conversion on $Y_{i,j,t'}$. $X_{i,t}$ is a set of firm-level characteristics measured the year before the filing. We include dummies $\mu_{s,t'}$ for industry \times year-of-judgment fixed effects and dummies μ_j for each Court. Under the null hypothesis that RJ conversion has no effect on $Y_{i,j,t'}$, β should not be statistically different from zero, while a negative value of β means that RJ conversion reduces the chances of debt restructuring. We use a standard IV-2SLS model, as recommended in the literature (Angrist and Pischke (2008)). The standard errors are clustered at the Court \times Year-of-judgment level.

We will later also consider the dependent variable $Y_{i,j,t'}$ as firm survival at the horizons of two and five years after the agreement with the firm's creditors has been reached.

The vector $X_{i,t}$ contains firm financial variables such as the ratio of fixed to total assets, the structure of the asset (financial assets over fixed assets), the debt ratio (total

debt over assets), and the structure of the firm's debt (supplier debt over total debt). It in addition includes the size of the firm as measured by the number of employees (in logs), dummies for legal status, firm age (1 if the firm is over five years old), and the "zombie" status of the firm. All of these firm-level controls come from the last balance sheet and income statement available before the filing.

Despite these many controls, endogeneity remains a potential problem. The conversion of a filing suggests worsening firm financial health that mechanically reduces its chances of survival. We therefore identify the causal effect of RJ conversion on firm survival by drawing on the heterogeneity in Commercial Courts' propensity to convert Sauvegarde cases into RJ, as an instrumental variable.

The instrument

Our instrument is constructed as follows:

$$\phi_{i,j,t'} = \frac{\#conversion_{j,t'} - 1(converted_{i,t'} = 1)}{\#cases_{i,t'} - 1}$$
(2)

where $\phi_{i,j,t'}$ is the share of Sauvegarde cases converted by Court j in year t', excluding the present case i. This measure excludes the mechanical relationship that would exist between the instrument for a given case and its conversion decision (Maestas et al. (2013)). To take into account the fact that a significant share of the judges in each Court are replaced each calendar year, $\phi_{i,j,t'}$ is estimated by year of judgment t'. As 2016 filing judgments can take place up to 2018, the instrument covers the period 2010 - 2018. The validity of this instrument relies on a number of assumptions that are discussed below.

The territorially-competent Court of a firm filing for bankruptcy is that which is located in the same geographical area as the firm's headquarters. Thus, the firm does not have a choice over its Court (preventing forum-shopping). Even so, firms may choose their headquarters' location based on the behavior of the Commercial Court; we have

no evidence that this is the case. Empirical analyses of firm locations in France, such as Houdebine and Schneider (1997) and Costes (2008), do not mention this possibility, and consider only standard location determinants such as local taxes and subsidies, local policies, and agglomeration economies. In our sample, we can identify only one firm whose change in location (in the three years before filing for Sauvegarde) resulted in a change in its assigned Court.

We next have to make sure that there is no "time-shopping" either. This is unlikely as once a firm faces financial difficulties that are severe enough for a Sauvegarde filing, the time window within which it has to file for Sauvegarde is quite narrow. A firm that waits too long to file may no longer be eligible for Sauvegarde and may thus have to file for RJ. To rule out the possibility of "time-shopping," we can test whether firms' tendency to file for Sauvegarde is negatively correlated with the current or past conversion rates of their assigned Court. The results appear in Table A.1, where the dependent variable is the ratio of Sauvegarde cases to all restructuring cases at the Court × Year level. There is no significant correlation between current Sauvegarde filings and current or past conversion rates.

We then turn to the firm level, and ask whether a firm's decision to file for Sauvegarde is affected by the Court's propensity to convert Sauvegarde cases. For example, firms may be discouraged from filing for Sauvegarde if they know that their Court has a high conversion rate. We test this assumption by looking at the correlation between the probability that a firm will file for Sauvegarde instead of RJ, and the conversion rate of its Court in the current and previous years. The results in Table A.2 again reveal no significant relationship.

We can thus consider $Court \times Year$ assignment as close to random, and, after controlling for time and observable characteristics of the firm, use annual Court conversion rates as a source of exogenous variation in the probability that a given case will be converted. Figure 3 shows the distribution of Court conversion rates, minus the annual mean across all Courts, adjusted and unadjusted for the controls and fixed effects in specification (1). The set of controls does not reduce the standard deviation of the instrument distribution (which is 0.14, as compared to 0.15 unadjusted) that we will exploit in our model.

The first stage of our instrumental-variable estimation is as follows:

$$Conversion_{i,j,t'} = \rho + \pi \cdot \phi_{i,j,t'} + \gamma_1 X_{i,t} + \mu_{s,t'} + \mu_j + \epsilon_{i,j,t'}$$
(3)

where $Conversion_{i,j,t'}$ is a dummy for firm i being converted to RJ at time t' in Court j. The coefficient π shows the impact of the Commercial Court's propensity $\phi_{i,j,t'}$ to convert Sauvegarde to RJ on the probability that a case actually will be converted.

The model

The second step is estimated as follows:

$$Y_{i,j,t'} = \alpha + \beta \cdot \widehat{Conversion}_{i,j,t'} + \gamma_1 X_{i,t} + \mu_{s,t'} + \mu_j + \epsilon_{i,j,t'}$$

$$\tag{4}$$

where $Conversion_{i,j,t'}$ are the values predicted from the first-stage regression. This equation is similar to equation (1), except that the variation in $\widehat{Conversion_{i,j,t'}}$ comes from the exogenous variation introduced by the Court's tendency to convert. If the instrument is valid, then β captures the causal effect of RJ conversion on the firm's probability of debt restructuring. This effect is a local average treatment effect (Angrist et al. (1996)).

Court dummies μ_j appear in equations (3) and (4) to control for unobservable characteristics of the Courts and/or the firms under their jurisdiction. As discussed above, heterogeneity in conversion rates is a combination of heterogeneity between Courts and heterogeneity over time within each Court. The use of Court dummies, with the instrument calculated at the Court \times Year level, means that we do not appeal to heterogeneity

in conversion practices between Courts: our estimate of the impact of conversion is based only on changes in conversion rates over time within each Court.

Assigned Court vs. Closest Court

In order to rule out any possibility that the instrument reflects the local economic conditions and not the behavior of the Court, we design an alternative first stage. In this alternative first stage, we exploit the fact that while firms are assigned to a Court depending on their location, given administrative boundaries a significant share of firms (19%) are geographically closer to a Court that is different from the one to which they are assigned.²²

Let's consider a dummy CC that equals 1 for firms for which the assigned Court is also the closest one, and 0 otherwise. The first-stage equation we consider is then:

$$Conversion_{i,j,t'} = \rho + \pi_1 \cdot \phi_{i,j,t'} \times CC + \pi_2 \cdot \phi_{i,j,t'} \times (1 - CC) + \pi_3 \cdot \phi'_{i,j',t'} \times (1 - CC) + \gamma_1 X_{i,t} + \mu_{s,t'} + \mu_a + \epsilon_{i,j,t'}$$
(5)

where $\phi_{i,j,t'}$ is the share of other cases converted in year t' by Court j to which firm i is assigned, and $\phi'_{i,j',t'}$ is the analogous figure for the closest Court j'. We drop the Court-level dummies and introduce Court of Appeal-level dummies μ_a . We are interested in the coefficients π_1 , π_2 and π_3 . Because there are no Court fixed effects here, π_1 is probably biased as the instrument includes both Court preferences and other local characteristics. π_2 is less likely to be biased, as it is estimated based on firms whose conversion depends on the yearly Court preference for conversion, but much less on other local characteristics. We thus expect π_1 to be larger than π_2 . In addition, if the unobservable local characteristics reflected in the instrument are important, we would

²²For example, consider a firm in the North-East of the Cahors juridiction. This firm will be closer to the Commercial Court in Aurillac than to the one in Cahors to which it is assigned (see Figure 2).

expect π_3 to be positive and significant. However, if unobservable local characteristics are not reflected in the instrument, we would expect π_3 to be insignificant, that is the chance of being converted would not depend on the conversion rate of the closest Court.

The second step is then as follows:

$$Y_{i,j,t'} = \alpha + \beta \cdot \widehat{Conversion}_{i,j,t'} + \gamma_1 X_{i,t} + \mu_{s,t'} + \mu_a + \epsilon_{i,j,t'}$$
(6)

4.2 First-stage results

The Court conversion rate, as shown in Table 5, is strongly correlated with the probability of RJ conversion. The F-statistic measuring instrument strength is about 26.6, above the threshold of 10 suggested by Staiger and Stock (1997). The coefficient associated with the instrument is statistically significant at the 1% level and robust to the introduction of multiple controls: the point estimate varies from 0.293 without any control variables other than the Legal Status, Court and Industry × Year fixed effects (column (1) of Table 5), to 0.265 when all the controls and fixed effects are included (column (3) of Table 5). The latter is our preferred first-stage estimation. The point estimate of 0.265 implies that a one standard-deviation rise (34.9%) in the conversion rate increases the probability of being converted by 9.2%. This is much higher than the unconditional propensity of 14.2%.

The results of the alternative first stage that differentiates between closest Court and assigned Court appear in Table 6. The first-stage estimate of the impact of the Court's conversion rate is more or less the same as that in Table 5. Notably, in the firms for which the coefficient is not biased, the coefficient π_2 column (2) is 0.265, the same as the figure reported in Table 5 column (2). Interestingly, as expected, the estimated value of π_1 is slightly higher than π_2 , and π_3 is not significant. We can be confident that the sensitivity of Conversion to the instrument (result Table 5) reflects the behavior of the

Court rather than local economic conditions.

As pointed out by Angrist et al. (1996), the causal effect of the instrument on the probability of being converted to RJ cannot be generalized to the whole population of Sauvegarde filings. The measured conversion impact (β in equation (4)) is only valid for the firms that are sensitive to the Court's conversion propensity: the compliers. Following the analysis in Maestas et al. (2013), as our treatment is binary, the proportion of compliers equals the first-stage coefficient times the range of the instrument (in this case, 1). In our data, 26.5% of the firms filing for Sauvegarde may be converted to RJ depending only on their Court's propensity to convert. With the average conversion rate being 14.2%, 3.8% of firms filing for Sauvegarde are converted due to this propensity, and 22.7% are not converted for the same reason. This also implies that, regardless of the Court-Year to which they are assigned, 10.4% of the firms filing for Sauvegarde would always be converted (the always-takers) and 63.1% would never be converted (the never-takers).

The above analysis holds only under the monotonicity, or no-defiers, assumption: all the sensitive firms must be affected identically by a given Commercial Court (the likelihood of being converted either rises or falls for all firms that are assigned to the same Court). In our setting, sub-samples should have a non-negative first-stage estimate: we carry out this test in Table 7. We split our sample by industry, age, firm size and financial ratios. The instrument coefficient is positive and significant in all sub-samples and does not vary greatly, providing support for the monotonicity assumption. It is interesting to note that the marginal case differs slightly from the average case. 31.8% of high-leverage firms are compliers, compared to only 20.5% of firms with a debt-to-asset ratio below the median. Also, younger and larger firms are more likely to be marginal firms as revealed by higher first-stage coefficients.

4.3 Testing the Exclusion-Restriction Condition

As the Court has a role not only in conversion but also in debt renegotiation, we need to check that the exclusion-restriction condition is met. This latter requires that while the Court conversion propensity does indeed affect the firm conversion probability, it has no direct effect on the probability of reaching an agreement with the firm's creditors. It also requires that no omitted variable impact both the conversion rate and the probability of a deal with creditors. In our model, there is a potential risk that the exclusion-restriction condition will not be met: local economic factors may affect both the conversion rate and the probability of reaching a deal with creditors. This will be the case if, with the local economy in a bad state, firms in restructuring are more likely to be liquidated, and Sauvegarde firms are more likely to become insolvent and thus to be converted into RJ (with the reverse argument in the case of a good local economy).

In theory, the exclusion-restriction condition cannot be checked in the data. In our setting, it is however possible to test it in another population of firms that are similar to those considered here: firms that filed directly for RJ. As the Sauvegarde and RJ procedures are very similar, we can assume that the process leading to restructuring a firm's debt is similar in both procedures, and that local economic conditions play the same role regardless of the procedure.

We estimate equation (7), which is the reduced form of our model, on the sample of direct RJ filings.

$$Y_{i,j,t'} = \alpha + \beta \cdot \phi_{i,j,t'} + \gamma_1 X_{i,t} + \mu_{s,t'} + \mu_j + \epsilon_{i,j,t'}$$
 (7)

Table 8 shows the results for the sample of all direct RJ filings in column (1) and the sub-sample of voluntary RJ filers in column (2). Voluntary RJ filers are more similar to Sauvegarde filers, as they are likely to be more pro-active when faced with financial

difficulties as compared to RJs that are triggered by the firm's creditors or the Court. We find no statistically-significant coefficients here, such that our instrument is uncorrelated with the probability of debt-restructuring in direct RJ filings. This suggests that the chances of reaching an agreement to restructure firm debt are not related to the Court's conversion propensity. We can therefore consider that the exclusion-restriction holds.

5 Main Results and Robustness

5.1 The impact of RJ conversion on debt-restructuring

We now focus on how conversion affects the firm's probability of reaching a debt-restructuring agreement with its creditors.

The second-stage estimates (equation (4)) appear in column (2) of Table 9 and the OLS estimates in column (1). The OLS estimates suggest that conversion is associated with a fall in the debt-restructuring probability of approximately 56 percentage points; in our IV estimates conversion results in a 49.5 percentage-point fall in the debt-restructuring probability. As such, accounting for selection produces a smaller yet close estimate of the effect of RJ conversion on the probability of debt restructuring. However, the IV measures a LATE while OLS estimates an average effect. As shown in Section 4.2, the marginal case differs slightly from the average case.

Older and larger firms are more likely to reach an agreement with their creditors. As far as the balance sheet is concerned, a higher fixed-asset ratio is associated with a better probability of reaching an agreement, and a higher debt is associated with lower chances of restructuring. "Zombie" status produces a lower probability of debt-restructuring. Columns (3) of Table 9 present the corresponding second-stage estimates when differentiating between the closest Court and the assigned Court. The impact of RJ conversion is about the same as that in column (2), reducing the chance of reaching a deal by about

52%.

Based on these results, we can conclude that for firms that are on the margin of being converted, conversion significantly reduces their chances of reaching a debt-restructuring agreement.

5.2 Evidence supporting the role of some stakeholders

How to explain the fact that the conversion from Sauvegarde to RJ significantly reduces the chances of restructuring even after controlling for selection bias (i.e. the fact that converted firms are amongst the weakest ones)? Our suggested explanation is that conversion triggers a change in behavior in at least some stakeholders of the firm.

It is unlikely that conversion adds much information to informed stakeholders. Conversion, however, can deliver additional information to less informed stakeholders, like clients, who may have a binary view of the situation of the firm. Given the bad track-record of the RJ procedure, less-informed stakeholders may decide to stop contracting with the firm altogether, no matter its actual financial situation. This may turn out to be a self-sulfilling prophecy that further worsens the firm's situation and its chances of reaching an agreement with its creditors. This, in turn, could reduce the enthusiasm of informed stakeholders to find a debt-restructuring agreement with the firm.

To support the idea that the impact of conversion on the probability of restructuring comes from the behavior (or the change in behavior) of "less informed stakeholders," we design additional empirical tests. These tests are based on the splitting of our sample into sub-samples of firms according to some rough measures regarding the type of clients (informed/less informed) that firms are dealing with. If one considers that final customers are less aware than other businesses of the meaning of Sauvegarde, firms whose products are mainly aimed at customers (as opposed to other businesses) will suffer more from conversion than B-to-B firms. In the same vein, one can expect that conversion from

Sauvegarde to RJ will have a smaller impact on firms with foreign clients, as foreign clients are less likely to be aware of the difference between the two bankruptcy procedures.

To test these conjectures, we estimate the equations (3) and (4) on each set of subsamples. We use the 2-digit SIV codes to separate B-to-B firms from B-to-C ones. More precisely, using national accounts, for each product we calculate the ratio of household expenditures (investment and final consumption) to that of businesses (intermediate consumption, investment). According to this methodology, 46% of the firms in our sample are in sectors that produce mainly for households, and 54% are in sectors producing mainly for other businesses.

To identify firms with foreign clients we use the same method, relying on national accounts. With this methodology, 33% of the firms in our sample are in sectors with high level of exports, and 77% in sectors producing mainly for domestic clients. The size of the sample of firms in exporting sectors is small, which might reduce our ability to estimate the impact of conversion on debt restructuring. We thus implement a second approach that splits the final sample into two sub-samples, according to the ratio of foreign sales to domestic sales in the income statement of the firm, compared to its median value over the sample. By construction, while the sizes of the two sub-samples are the same, there is however a potential endogeneity.

Results are shown in Table 10 where we compare the IV estimates of each set of sub-samples. We would expect firms in B-to-B sectors to be less impacted by conversion, and the corresponding IV estimate should be smaller for these firms than that on firms in B-to-C sectors. This is indeed the case, with an IV estimate at -0.350 for B-to-B and -0.661 for B-to-C. Also, the B-to-B coefficient is significant at the 10% level only. We also expect firms in exporting sectors to be less impacted by conversion, as foreign clients are probably less aware of the subtleties of French bankruptcy laws. The IV estimate is indeed smaller and not significantly different from 0 for these firms, while it is significant

for firms in non-exporting sectors. However, one cannot rule out that the fact that the IV estimates are not significant comes from the small size of the sample of firms in the non-exporting sectors. When the sample of firms is split according to the median of firms' ratio of domestic sales to foreign sales, the IV coefficients are significant in the two sub-samples, but they are stronger and more significant for less export-reliant firms.

Results shown in this section are consistent with the hypothesis that the impact of conversion on restructuring chances is driven by the behavior of some of the firm's stakeholders. However, they are not sufficient to prove it as the evidence is somewhat indirect.

5.3 Robustness tests

Using different samples

Various robustness checks have been carried out to ensure the validity of our results. We have re-estimated our equations (3) and (4) based on three slightly different samples.

A concern could be that our results are driven by small Courts that deal with only a small number of Sauvegarde cases each year. Time variation in the conversion rates for small Courts is indeed higher than that in larger Courts. To check that this does not affect our results, we re-run our estimations considering only the cases assigned to the largest 75% of Courts (in terms of Sauvegarde openings over the 2010 - 2016 period). This leaves us with 4,750 Sauvegarde cases, of which 16.1% are converted into RJ. The results are shown in columns (5) and (6) of Table 11: the first-stage results are very similar to those above, and the impact of conversion on the chances of reaching a debt-restructuring deal is around -40%.

Placebo model

We next carry out a placebo test to rule out the possibility that our results here only

come about by chance. We substitute our instrument with a placebo instrument that randomly assigns the values of share of other cases converted within the sample. We replicate our preferred specification (column (2) of Table 5) with this randomly-assigned instrument 10,000 times. Similar results in these regressions would call into question the validity of our identification strategy. Figure 4 plots the distribution of the 10,000 placebo regression coefficients π , and the main statistics of the resulting distribution. On average, the coefficient on the randomly-assigned instrument is zero. The actual coefficient of share of other cases converted (0.265) is about ten standard deviations (0.0272) above the mean (0.000), and far above the distribution's maximum estimate (0.0929). While these results do not prove that our instrument is valid, they do alleviate concerns that our main results only reflect chance.

5.4 The impact of RJ conversion on survival rates

Survival rates at 2 and 4 years conditional to debt-restructuring agreement

Reaching a debt-restructuring agreement with creditors is not the end of the story for the firm and its creditors. As discussed above, the typical restructuring agreement is a mix of debt-rescheduling for up to 10 years and debt forgiveness. Unlike the case in the United States, creditors (which in France are mainly banks and suppliers) rarely exchange debt for control over the firm, and their claims are not covered by the issuance of new debt. Existing creditors are thus greatly interested in the survival of the firm after a debt agreement is reached.

We here want to see whether RJ conversion affects survival after an agreement with creditors. As above, conversion is endogenous, which prevents us from estimating a hazard model; we thus rely on 2SLS linear models. We use the same instrument as before.

Table 12 shows the impact of RJ conversion on firm survival after debt-restructuring. As we consider survival up to May 2020, we look at the two-year survival rate of the 3,833 firms that obtained a restructuring deal before May 2018, and the four-year survival rate of the 3,053 firms with a restructuring deal before May 2016. We report OLS and IV-2SLS second-stage estimates, which both convey the same message: once the firm reaches an agreement, its survival is not affected by its filing having been converted. This holds for both the two- and four-year survival rates. This could be interpreted to mean that any negative impact associated with RJ disappears once the firm has been granted a second chance.

Unconditional survival rate at 3 and 5 years after bankruptcy filing

There are however two possible interpretations of the absence of impact of conversion on the survival of firms that have restructured their debt, as described in the previous section. A first interpretation is that once the firm has restructured its debt, the loss of reputation associated with the conversion to RJ disappears, and the converted firms do as well as the firms that remained in Sauvegarde. The second interpretation is that some of the firms that remained in Sauvegarde and obtained a debt-restructuring agreement were on the margin of being converted. These firms, even though they managed to restructure their debt, do not survive for long afterwards. This amounts to saying that a part of the non-converted firms do as badly as the converted ones. One way to test this is to look at whether the survival rate of firms entering Sauvegarde - whether or not they restructure their debt - depends on conversion. If the unconditional survival rate does not depend on conversion, the conclusion will be that non-converted firms at the margin of being converted will do just as badly as those that have been converted. Conversion to RJ would then ultimately only be a short-term event with no long-term impact on the firm. If, on the contrary, the unconditional survival rate depends on conversion, the effect of conversion is potentially significant, not only for restructuring, but also for the longer-term survival of the firm.

We thus test whether conversion to RJ affects the survival of firms, independent of reaching an agreement with their creditors. As previously, conversion is endogenous and we use the same instrument as before. Results in Table 12 show that the unconditional survival at three and five years after a firm files for bankruptcy significantly depends on whether it has been converted or not. These results support our hypothesis that the behavior of stakeholders is a determining factor in the survival of the firms on a short and long-term horizon.

5.5 Economic Importance and External Validity

We can convert the reduction by 50 pp in the probability of reaching a debt agreement after conversion (see Table 11 column (4)) into an indirect cost of RJ. According to Blazy et al. (2018), recovery rates in France in continuation are around 73% for unsecured creditors and 75% for secured creditors, with the analogous figures in liquidation being 5% and 35%. In our sample, the average firm entering Sauvegarde has a debt to asset ratio of 80% (see Table 3), 75% of which is secured.²³ These numbers lead to indirect costs of 20% of the firm's book assets if shareholders lose everything, in both continuation and liquidation. This estimate is towards the top end of those in the literature, which suggests average indirect bankruptcy costs of between 10% and 20% of firm value.²⁴

There are around 1,000 Sauvegarde filings per year, around 14% of which are converted to RJ. According to the first-stage results, 26% of Sauvegarde filings are at the margin of being converted. This means that on average 36.4 firms per year (1,000 × 26% × 14%) are converted to RJ only because of the Court's preferences that year. For these 36 firms, reaching a debt-restructuring deal with their creditors will be much harder than if, all else being equal, they had not been converted to RJ by their Court. The aggregate economic impact of these findings could be small if the effect we measure concerns only

²³We hypothesize that suppliers are unsecured creditors.

²⁴See for example Hotchkiss et al. (2008) and Bris et al. (2006).

the marginal Sauvegarde filings. However, if these indirect bankruptcy costs apply to the 15,000 firms that file for RJ each year, the overall economic impact could be large.

6 Conclusion

Using a novel and almost exhaustive data set of Court-supervised bankruptcy procedures in France, this paper has analyzed the effect of being converted from a preventive procedure (Sauvegarde) into the regular bankruptcy procedure (RJ). Both bankruptcy procedures are public and Court-supervised. We use heterogeneity in Commercial Court conversion rates as an instrument for conversion, and show that, for firms at the margin of being converted, conversion reduces the probability of reaching a deal with creditors by around 50 percentage points. This corresponds to indirect costs of bankruptcy of up to 20% of book assets. As the legal provisions differ little between the two procedures, we attribute this to indirect costs associated with the bad track-record of RJ. The track-record of RJ is so bad that the stakeholders of firms converted into RJ change their behavior toward the firm. This behavior, based on a prophesy of failure, is self-fulfilling.

Our identification strategy is based on the existence of heterogeneity in Commercial-Court conversion rates. We have so far not considered whether this heterogeneity is in itself a good or bad thing for the efficiency of bankruptcy procedures. Due to the likely role of lay judges in producing this heterogeneity, the French Government has taken a number of steps to make Commercial-Court decisions more predictable and homogeneous.²⁵ We can however speculate that the mere possibility of the Sauvegarde procedure being (wrongly or not) converted to RJ may deter firms from filing for Sauvegarde in the

²⁵(i) A law passed in 2016 specifies the number of days of training that newly-elected judges have to undertake at the National School for the Judiciary, as well as the number of continuous training days for judges in their following mandates; (ii) As of July 2014, the judge him- or herself cannot carry out a conversion of a Sauvegarde case into RJ; and (iii) Since early 2016, large bankruptcy cases have been assigned to one of the eighteen "Specialized Commercial Courts". We checked that this 2016 provision in the Law does not affect the Commercial Courts assigned in our sample.

first place, and delay restructuring. On the contrary, the risk of conversion may provide an incentive for firms to seek out-of-court debt restructuring. These private restructurings may produce even better results, as self-fulling expectations are less likely to play a role.

Overall, a bankruptcy system efficiency relies on its capacity to quickly identify firms facing financial difficulties and identify appropriate solutions. Non-viable firms should be liquidated in order to allow an efficient reallocation of resources towards more productive firms, while viable firms should be able to initiate a restructuring process without suffering a loss of value. To this latter end, the Sauvegarde procedure was introduced into French commercial law to offer a distinct Court-supervised debt-restructuring procedure to fragile firms that were not yet insolvent. Our results support this policy choice, rather than the simple extension of RJ to these firms. The Sauvegarde procedure allows stakeholders to differentiate most viable firms from the average firm filing for bankruptcy, thus improving the chance of keeping the firm as a going concern. This benefits both secured and unsecured creditors. The 2019 EU directive proposed the introduction of a preventive restructuring procedure in all Member States that only non-insolvent firms could access. Adding a new preventive procedure will avoid its contamination by the regular debt-restructuring procedure, notably in countries where their track-records are poor. For example, García-Posada Gómez and Vegas Sánchez (2018) report that only around 7% of firms manage to restructure their debt in Spain, and Franks and Loranth (2013) mention that it is about 20% in Hungary. Other countries, therefore, should consider drawing on French experience.

References

- M. Adalet McGowan, D. Andrews, and V. Millot. Insolvency Regimes, Zombie Firms and Capital Reallocation. *OECD Working Paper*, (ECO/WKP(2017)31):54, June 2017.
- H. Almeida and T. Philippon. The Risk-Adjusted Cost of Financial Distress. *The Journal of Finance*, 62(6):2557–2586, Dec. 2007.
- E. I. Altman. A Further Empirical Investigation of the Bankruptcy Cost Question. *The Journal of Finance*, 39(4):1067–1089, Sept. 1984.
- G. Andrade and S. N. Kaplan. How Costly is Financial (Not Economic) Distress? Evidence from Highly Leveraged Transactions that Became Distressed. *The Journal of Finance*, 53(5):1443–1493, Oct. 1998.
- J. D. Angrist and J.-S. Pischke. *Mostly Harmless Econometrics: An Empiricist's Companion*. Princeton: Princeton University Press, 2008.
- J. D. Angrist, G. W. Imbens, and D. B. Rubin. Identification of Causal Effects Using Instrumental Variables. *Journal of the American Statistical Association*, 91(434):444–455, June 1996.
- S. Bernstein, E. Colonnelli, X. Giroud, and B. Iverson. Bankruptcy Spillovers. *Journal of Financial Economics*, 133(3):608–633, Sept. 2019a.
- S. Bernstein, E. Colonnelli, and B. Iverson. Asset Allocation in Bankruptcy. *The Journal of Finance*, 74(1):5–53, Feb. 2019b.
- R. Blazy, J. Petey, and L. Weill. Serving the creditors after insolvency filings: from value creation to value distribution. *European Journal of Law and Economics*, 45(2):331–375, Apr. 2018.

- S. Borenstein and N. L. Rose. Bankruptcy and pricing behavior in u.s. airline markets. page 7, 2020.
- A. Bris, I. Welch, and N. Zhu. The Costs of Bankruptcy: Chapter 7 Liquidation versus Chapter 11 Reorganization. *The Journal of Finance*, 61(3):1253–1303, June 2006.
- F. Ciliberto and C. Schenone. Bankruptcy and product-market competition: Evidence from the airline industry. *International Journal of Industrial Organization*, 30(6): 564–577, Nov 2012. ISSN 01677187. doi: 10.1016/j.ijindorg.2012.06.004.
- N. Costes. Choix de localisation des entreprises, intervention publique et efficacité urbaine
 : Une analyse théorique et empirique de la réglementation des choix de localisation des activités de bureau en Île-de-France. Economies et finances. Université Panthéon-Sorbonne Paris I, Feb. 2008.
- S. A. Davydenko, I. A. Strebulaev, and X. Zhao. A Market-Based Study of the Cost of Default. *Review of Financial Studies*, 25(10):2959–2999, Oct. 2012.
- S. Esquerré. Court structure and legal efficiency, the case of french échevinage in bankruptcy courts. Sept. 2019.
- J. Franks and G. Loranth. A Study of Bankruptcy Costs and the Allocation of Control. Review of Finance, 18:961–997, June 2013.
- M. García-Posada Gómez and R. Vegas Sánchez. Bankruptcy reforms in the midst of the Great Recession: The Spanish experience. *International Review of Law and Economics*, 55:71–95, Sept. 2018.
- A. Hortaçsu, G. Matvos, C. Syverson, and S. Venkataraman. Indirect costs of financial distress in durable goods industries: The case of auto manufacturers. Review of Financial Studies, 26(5):1248–1290, 2013.

- E. S. Hotchkiss, K. John, K. S. Thorburn, and R. M. Mooradian. Bankruptcy and the Resolution of Financial Distress. *SSRN Electronic Journal*, 2008.
- M. Houdebine and J.-L. Schneider. Mesurer l'influence de la fiscalité sur la localisation des entreprises. Économie et prévision, May 1997.
- B. Iverson, J. Madsen, W. Wang, and Q. Xu. Learning by Doing: Evidence from Bankruptcy Judges. July 2019.
- N. Maestas, K. J. Mullen, and A. Strand. Does Disability Insurance Receipt Discourage Work? Using Examiner Assignment to Estimate Causal Effects of SSDI Receipt. American Economic Review, 103(5):1797–1829, Aug. 2013.
- S. Morris and H. S. Shin. Coordination risk and the price of debt. *European Economic Review*, 48(1):133–153, Feb 2004. ISSN 00142921. doi: 10.1016/S0014-2921(02)00239-8.
- T. C. Opler and S. Titman. Financial Distress and Corporate Performance. *The Journal of Finance*, 49(3):1015–1040, July 1994.
- G. Phillips and G. Sertsios. How do firm financial conditions affect product quality and pricing? *Management Science*, 59(8):1764–1782, Aug 2013. ISSN 0025-1909, 1526-5501. doi: 10.1287/mnsc.1120.1693.
- G. Plantin, D. Thesmar, and J. Tirole. Les enjeux économiques du droit des faillites.

 Notes du conseil d'analyse économique, 7(7):1, June 2013.
- D. Staiger and J. H. Stock. Instrumental Variables Regression with Weak Instruments. *Econometrica*, 65(3):557–586, May 1997.

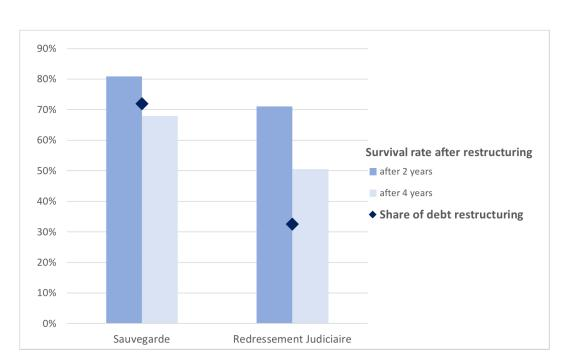
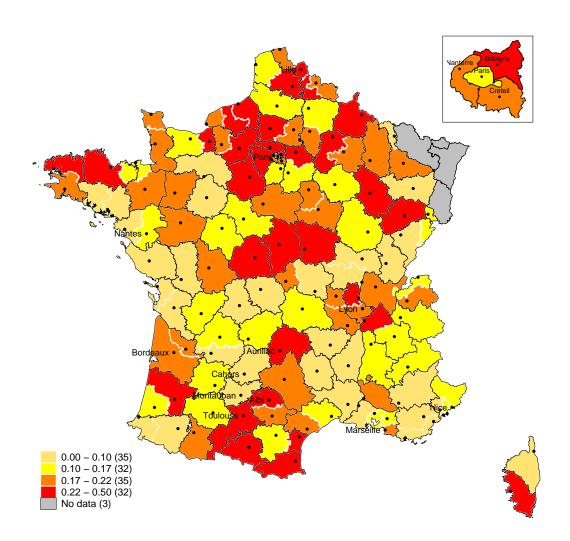


Figure 1: Main outcomes of the Sauvegarde and RJ procedures

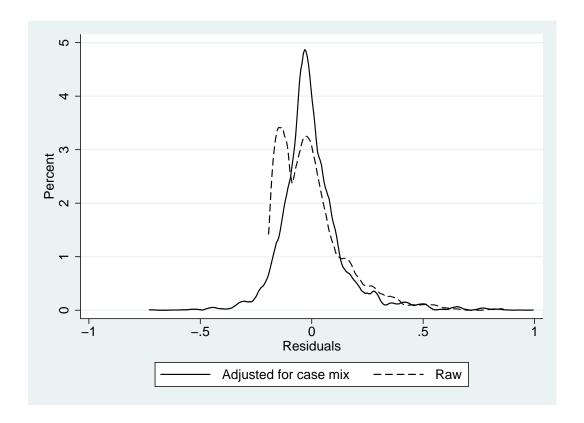
Figure 1 shows the share of debt restructuring and survival rate after restructuring for firms that initially filed for Sauvegarde or RJ between 2010 and 2016. Full summary statistics are displayed in Table 3.

Figure 2: Commercial Courts' average conversion rates over the 2010 - 2018 period



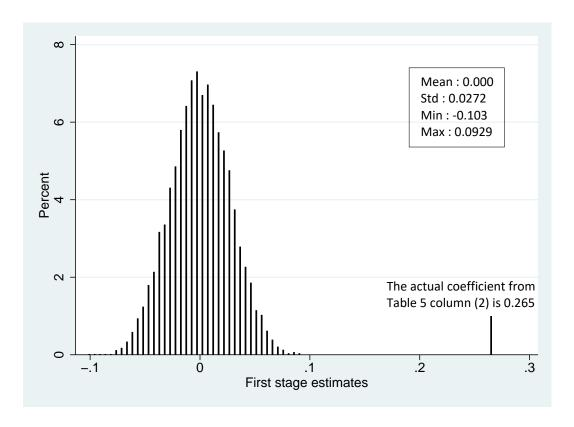
The jurisdictions of French Commercial Courts are based on $D\'{e}partement$ boundaries. Some $D\'{e}partements$ have two or more Commercial Courts. Figure 2 maps these jurisdictions: black lines delimit $D\'{e}partement$ boundaries and white lines those of jurisdictions within a $D\'{e}partement$. Black dots represents the location of Commercial Courts. The three $D\'{e}partement$ of Moselle, Haut-Rhin and Bas-Rhin are excluded (see footnote 19). The upper-right part of the figure zooms in on the region of Paris. Figure 2 shows the average conversion rates of Sauvegarde to RJ in Commercial Courts by jurisdiction over the 2010 - 2018 period.

Figure 3: The distribution of Court deviations from the mean initial conversion rate



The raw distribution reflects the difference between the Court's conversion rate and the unadjusted annual average conversion rate; the adjusted distribution is the difference between the Court's conversion rate and the annual average conversion rate adjusted for all of the controls and fixed effects, as in column (2) of Table 5.

Figure 4: Placebo test



This figure shows the histogram of the coefficient on the share of other cases converted from 10,000 placebo regressions where the instrument *share of other cases converted* was randomly assigned within the sample. The regressions contain the full set of controls and fixed effects from column 2 of Table 5.

Table 1: Comparison of the Sauvegarde and RJ procedures

	Sauvegarde	RJ
Conditions to start the procedure	The firm is not insolvent and can prove it is facing severe financial difficulties	The firm is insolvent (short-term financial obligations not covered by liquid assets)
Who can start the procedure?	The debtor only	Once insolvent, the debtor <u>must</u> start the procedure within 45 days. Its creditors or the Court can trigger the procedure if the debtor does not
Is Court approval needed to start the procedure?	YES The Court allows the opening of the procedure after checking that the firm: (i) is not insolvent (ii) is facing severe financial difficulties	NO
Role of the Court at the onset of the procedure	 Appoints a Receiver Appoints an Administrator for large firms (the debtor can suggest an administrator) 	Appoints a ReceiverAppoints an Administrator
Observation period	6 months twice	ce-renewable
Protection of the debtor from its creditors during the observation period	YE	CS
Grace period on interest and principal payments	YE	es
Role of the Receiver	Establishes a comprehensi	ve list of the firm's debts
Role of the Administrator	Assists the firm management in most decisions	Makes most decisions
Access to loan for wage arrears	NO	YES
Debt-restructuring plan	Negotiated with creditors by the	e debtor and the Administrator
Creditor committees	YES for la	arge firms
Possible outcomes	RestructuringConversion to RJLiquidation	RestructuringLiquidation

Table 2: Breakdown per year of filing

Year of	Number of	Share of Sauvegarde	Share of
filing	Sauvegarde filings	cases converted to RJ	Sauvegarde filings
2010	691	0.156	0.116
2011	737	0.183	0.114
2012	844	0.150	0.113
2013	935	0.139	0.128
2014	900	0.124	0.133
2015	868	0.105	0.123
2016	703	0.145	0.107
Total	5,678	0.142	0.120

Table 2 shows the number of Sauvegarde entries over the 2010 - 2016 period, the ratio of Sauvegarde cases over all restructuring cases (Sauvegarde and direct RJ), and the share of Sauvegarde cases converted by year of filing. For instance, our analysis sample contains 737 firms that filed for Sauvegarde in 2010, 15.6% of which were subsequently converted into RJ.

Table 3: Summary Statistics

Initial filing in:		Sauvegarde	garde			RJ
	All	Cases not	Cases	Diff	All	Voluntary
	Sauvegarde	Converted to RJ	Converted to RJ	(2)- (3)	RJ	RJ filing
	(1)	(2)	(3)	(4)	(2)	(9)
Full Sample	7,927	6,682	1,245		95,017	50,295
Share of debt restructuration	0.615	0.697	0.178	0.520***	0.273	0.234
Final Sample	5,678	4,873	805		66,849	39,565
Share of debt restructuring	0.719	0.799	0.232	0.567***	0.325	0.255
Survival rate after restructuring						
After 2 years	0.809	0.808	0.844	-0.036	0.711	0.837
After 4 years	0.679	0.682	0.606	0.077*	0.506	0.725
Survival rate after filing						
After 3 years	909.0	0.674	0.199	0.475***	0.239	0.218
After 5 years	0.475	0.532	0.144	0.389***	0.169	0.171
Number of employees	29.6	29.1	32.5	-3.435	15.2	18.0
Age	11.9	11.7	13.6	-1.899***	8.9	9.6
Share of Zombie firms	0.579	0.565	0.661	***960.0-	0.605	0.634
Fixed assets/Assets	0.545	0.554	0.493	***090.0	0.494	0.507
Financial assets/Fixed assets	0.161	0.163	0.151	0.012	0.098	0.101
Total debt/Assets	0.804	0.805	0.798	0.00	1.024	0.997
Supplier debt/Total debt	0.262	0.257	0.294	-0.038**	0.275	0.281

* p < 0.1, ** p < 0.05, *** p < 0.01.

Table 3 shows the summary statistics for firms filing for Sauvegarde and RJ between 2010 and 2016. Column (4) reports the test of (column (3)). The full sample contains all cases from BODACC as described in Section 2.2. We restrict the sample of Sauvegarde filing firms the equality of the means between the samples of Sauvegarde cases that were not converted to RJ (column (2)) and those converted to RJ by excluding firms which were liquidated within six months after their filing. After matching with the financial and economic information, we obtain the final sample. The other entries are self-explanatory.

Table 4: Court Heterogeneity

	Number			Standard		
	of Courts	Mean	Median	Deviation	Min.	Max.
	(1)	(2)	(3)	(4)	(5)	(6)
Number of judges	134	24.5	19.5	19.2	9	180
Number of filings	134	2414.4	1,681.0	2,473.7	273	19,954
Sauvegarde	134	59.2	41.0	53.5	4	308
RJ	134	709.2	546.5	542.5	74	3,079
Liquidation	134	1,646.1	1,065.5	2,013.4	191	16,982
Share of direct liquidations	134	0.668	0.665	0.069	0.461	0.897
Share of Sauvegarde filings	134	0.081	0.066	0.052	0.013	0.326
Share of cases converted	134	0.170	0.165	0.086	0.000	0.500
Share of debt restructuring						
in Sauvegarde	134	0.579	0.589	0.117	0.200	0.929
in RJ	134	0.335	0.330	0.069	0.179	0.505

Table 4 shows the summary statistics for the 134 French Commercial Courts over the 2010 - 2018 period. The share of direct liquidations is the number of direct liquidations over the number of direct liquidations and direct RJs. The share of Sauvegarde filings is the number of Sauvegarde filings over the number of Sauvegarde and direct RJ filings. The share of cases converted is the number of Sauvegarde filings converted by the Court over the total number of Sauvegarde filings.

Table 5: First Stage

Dependent variable:	Convers	ion to RJ
	(1)	(2)
Share of other cases converted	0.293***	0.265***
	(5.59)	(5.16)
Ln(employees)		0.0195***
Age(> 5 years old)		(4.57) $-0.0196*$
Zombies		(-1.96) 0.0179*
Fixed asset/asset		(1.85) -0.0127
Financial asset/fixed asset		(-0.67) 0.0102
Total debt/asset		(0.61) 0.00317
Supplier debt/debt		(0.40) 0.0185
Legal-status dummies	Yes	$\begin{array}{c} (0.63) \\ \text{Yes} \end{array}$
Court fixed effects	Yes	Yes
Industry \times Year-of-judgment fixed effects	Yes	Yes
Observations Adjusted R-squared	5,678 0.063	5,678 0.044
F-statistic for instrument	31.234	26.620

t statistics in parentheses

Table 5 shows the results from the first-stage regressions. The dependent variable is a dummy for the firm being converted to RJ, and the instrument is the share of cases converted by the Commercial Court every year, excluding the current case. The model is robust to the introduction of firm control variables (column (2)). All specifications contain 134 Commercial Court fixed effects, industry \times year-of-judgment fixed effects, and legal-status dummies. The standard errors are clustered at the Court-year of judgment level.

^{*} p < 0.1, ** p < 0.05, *** p < 0.01

Table 6: First Stage - Assigned Court vs. Closest Court

Dependent variable:	Conversi	on to RJ
	(1)	(2)
Share of other cases converted of assigned Court \times CC	0.367***	0.362***
	(7.42)	(7.46)
Share of other cases converted of assigned Court \times (1-CC)	0.263^{***}	0.265^{***}
	(3.48)	(3.52)
Share of cases converted of closest Court \times (1-CC)	-0.0700	-0.0719
	(-0.51)	(-0.53)
All control variables	No	Yes
Court fixed effects*	Yes	Yes
Industry \times Year-of-judgment fixed effects	Yes	Yes
Observations	5,678	5,678
Adjusted R-squared	0.072	0.076
F-statistic for instrument	19.45	19.70

t statistics in parentheses.

We exploit the fact that, due to administrative boundaries, a significant share of firms are not assigned to their closest Court. CC is a dummy for the firm being assigned to its closest Court. We introduce column (2) of Table 6 firm-level control variables, as in Table 5 column (2). All specifications contain Court of Appeal fixed effects and industry \times year-of-judgment fixed effects. Standard errors are clustered at the Court-year of judgment level.

^{*} p < 0.1, ** p < 0.05, *** p < 0.01.

 $^{^{\}star}$ This specification includes Court of Appeal fixed effects.

Table 7: First-Stage Heterogeneity

	Number of	Percent	Coefficient on			Fraction of
	Observation	Converted	Share converted	T-stat	F-stat	always takers
	(1)	(2)	(3)	(4)	(5)	(6)
Full Sample	5,678	0.127	0.222***	5.0	26.6	0.099
Employees						
0-9	2,966	0.098	0.205***	3.6	13.2	0.078
1-50	2,134	0.185	0.303***	4.5	20.4	0.129
>50	578	0.206	0.356**	2.3	20.4	0.133
Industry						
Construction	780	0.171	0.385***	3.4	11.7	0.105
Wholesale and						
Retail Trade	1,504	0.126	0.360***	4.3	18.7	0.080
Services	2,440	0.117	0.242***	3.2	10.5	0.089
Other	954	0.208	0.308***	2.6	6.8	0.144
Age						
5 years old or less	2,223	0.135	0.303***	4.1	16.6	0.094
Over 5 years old	3,455	0.146	0.228***	4.0	16.1	0.113
Zombie firm						
No	2,393	0.114	0.237***	3.7	13.7	0.087
Yes	$3,\!285$	0.162	0.245***	3.9	15.5	0.122
Fixed assets/assets						
Below median	2,839	0.163	0.289***	4.8	23.3	0.116
Above median	2,839	0.121	0.179**	2.9	8.6	0.099
Financial assets/						
Fixed assets						
Below median	2,839	0.129	0.199**	2.9	8.4	0.103
Above median	2,839	0.155	0.311***	5.0	25.3	0.107
Total Debt/Assets						
Below median	2,839	0.141	0.205***	3.5	12.5	0.112
Above median	2,839	0.143	0.318***	4.7	22.1	0.098
Supplier Debt/debt						
Below median	2,839	0.122	0.259***	3.9	14.8	0.090
Above median	2,839	0.162	0.242***	4.1	16.8	0.123

^{*} p < 0.1, ** p < 0.05, *** p < 0.01.

Table 7 shows the first-stage regressions presented in column (3) of Table 5 re-run on sub-samples, splitting firms by their financial characteristics. By sub-sample, column (1) shows the number of firms, column (2) the unconditional share of cases converted to RJ, column (3) the coefficient of the instrument share of other cases converted, interpreted as being the share of marginal firms, columns (4) and (5) the t-statistic and F-statistic respectively, and column (6) the fraction of firms that would be converted regardless of the Court. The "Other" category includes the Manufacturing and Transport industries.

Table 8: Exclusion Restriction

Dependent variable:	Debt restr	ucturing in RJ
	All RJ	Voluntary RJ
	(1)	(2)
Share of cases converted	0.00871	0.00497
	(0.87)	(0.41)
Ln(#employees)	0.00925^{***}	0.00389^*
	(4.95)	(1.80)
Age(> 5 years old)	0.120^{***}	0.110^{***}
	(30.27)	(21.86)
Zombies	-0.0235***	-0.0359***
	(-5.70)	(-6.98)
Fixed asset/asset	0.00482	0.00152
	(0.82)	(0.63)
Financial asset/fixed asset	-0.0169	-0.0519***
	(-1.43)	(-4.78)
Total debt/asset	-0.0127***	-0.0123***
	(-5.04)	(-3.74)
Supplier debt/debt	-0.103***	-0.0932***
	(-9.68)	(-7.56)
Legal-status dummies	Yes	Yes
Court fixed effects	Yes	Yes
Industry \times Year-of-filing fixed effects	Yes	Yes
Observations	66,849	$39,\!565$
Adjusted R-squared	0.087	0.119

t statistics in parentheses.

Table 8 presents a test for the exclusion restriction. We run the reduced form of our model (equation (7)) with debt restructuring in RJ as the dependent variable. We assume that if the propensity to convert has no impact on debt restructuring in RJ, it will have no impact in Sauvegarde either, which is very similar. Column (1) shows the regression results for the sample of all RJ, and column (2) those for the sub-sample of voluntary RJ filers. Voluntary RJ filers are the most similar to Sauvegarde filers, as they are likely to be more pro-active in the face of financial difficulties. Standard errors are clustered at the Court-year of judgment level.

^{*} p < 0.1, ** p < 0.05, *** p < 0.01.

Table 9: Main Results

Dependent variable:	Debt Restructuring (YES/NO)			
Model:	OLS	IV-2SLS	IV-2SLS ACvsCC	
	(1)	(2) -0.497***	(3)	
Conversion to RJ	-0.562***	-0.497***	-0.518***	
	(-29.74)	(-3.22)	(-4.16)	
Ln(employees)	0.0333^{***}	0.0320^{***}	0.0346***	
	(6.98)	(5.71)	(6.59)	
Age(> 5 years old)	0.0874^{***}	0.0885^{***}	0.0846***	
	(6.49)	(6.61)	(6.27)	
Zombies	-0.0437***	-0.0449***	-0.0489***	
	(-3.56)	(-3.62)	(-3.94)	
Fixed asset/asset	0.0588***	0.0597***	0.0536**	
	(2.61)	(2.71)	(2.42)	
Financial asset/fixed asset	-0.0634***	-0.0641***	-0.0621***	
	(-3.02)	(-3.08)	(-2.93)	
Total debt/asset	-0.0342**	-0.0344**	-0.0347***	
	(-2.48)			
Supplier debt/debt	-0.0179	-0.0189	-0.0234	
	(-0.57)	(-0.60)	(-0.73)	
Legal-status dummies	Yes	Yes	Yes	
Court fixed effects*	Yes	Yes	Yes	
Industry \times Year-of-judgment fixed effects	Yes	Yes	Yes	
Observations	5,678	5,678	5 679	
	0.240	0.200	5,678 0.218	
Adjusted R-squared	0.240	0.200	0.210	

t statistics in parentheses.

The dependent variable is a dummy for the firm having reached a debt-restructuring agreement with its creditors. *Conversion* is a dummy for the firm having been converted from Sauvegarde to RJ. The regression in column (1) is estimated by OLS. The regressions in columns (2) and (3) are estimated by IV-2SLS, with the first stages being respectively in Table 5 column (2), and Table 6 column (2).

^{*} p < 0.1, ** p < 0.05, *** p < 0.01.

^{*} Column (3) includes Court of Appeal fixed effects.

Table 10: Impact of Conversion on Debt Restructuring on different subsamples

	Number of						
Sub-sample	observations	OLS	IV-2SLS				
	(1)	(2)	(3)				
Sub-samples based on SIV-2 digit							
BtoB	3,067	-0.608***	-0.350*				
		(-27.67)	(-1.87)				
BtoC	2,611	-0.492***	-0.661^{**}				
		(-15.02)	(-2.38)				
Foreign	1,923	-0.568***	-0.233				
		(-17.29)	(-0.80)				
Domestic	3,755	-0.561***	-0.656^{***}				
		(-24.98)	(-3.90)				
Sub-samples	based on firm	data					
Foreign	2,801	-0.579***	-0.490*				
		(-23.83)	(-2.51)				
Domestic	2,877	-0.541***	-0.548***				
		(-19.37)	(-2.62)				
* n < 0.1 ** n	< 0.05 *** n <	0.01					

^{*} p < 0.1, ** p < 0.05, *** p < 0.01

We present in Table 10 the OLS and IV estimates of *Conversion* on debt-restructuring on different sub-samples. We first use the 2-digit SIV codes to separate B-to-B firms from B-to-C ones, and firms in sectors with high level of export from firms with high level of domestic sales. We then use the income statement of the firm to split the sample into two sub-samples according to the share of foreign sales to domestic sales. The regressions contain the full set of controls and fixed effects used in column (2) of Table 5. Standard errors are clustered at the Court-year of judgment level.

Table 11: Robustness Test

Specification:	IV-2SLS exluding			
	the 25%	smallest Courts		
	1st stage	2nd stage		
Dependent variable:	Conversion	Debt Restructuring		
	(1)	(2)		
Share of other cases converted	0.328***			
SHALO OF OTHER CASOS CONVENIENCE	(4.58)			
Conversion to RJ		-0.395**		
		(-2.19)		
All control variables	Yes	Yes		
All fixed effects	Yes	Yes		
Observations	4,750	4,750		
Adjusted R-squared	0.025	0.194		
F-statistic for instrument	20.96			

t statistics in parentheses.

We present in Table 11 a variant of the main specification in equations (3) and (4). We remove from our sample the 928 Sauvegarde cases that were assigned to the 25% smallest Commercial Courts. The first-stage estimate in column (1) uses the instrument share of other cases converted as in Table 5 column (2). The second-stage estimates appear in column (2). The regressions contain the full set of controls and fixed effects used in column (2) of Table 5. Standard errors are clustered at the Court-year of judgment level.

^{*} p < 0.1, ** p < 0.05, *** p < 0.01.

Table 12: Impact of Conversion on Survival

	Number of		
	Observations	OLS	IV-2SLS
	(1)	(2)	(3)
Survival rate after restructuri	ng		
2 years after restructuring	3,833	0.041	-0.184
		(1.15)	(0.49)
4 years after restructuring	3,053	-0.087*	-0.136
		(-1.80)	(-0.29)
Unconditional survival rate			
3 years after filing	5,678	-0.471***	-0.478***
		(-26.27)	(-3.00)
5 years after filing	$4,\!452$	-0.396***	-0.434**
		(-20.85)	(-2.49)

t statistics in parentheses.

The dependent variables are survival at the two- and four-year horizons after debt-restructuring, and three- and five-year horizons after bankruptcy filing. We display the coefficient of *Conversion*. The regressions in column (2) are estimated by OLS; the regressions in column (3) are the second-stage results of the IV-2SLS that uses the Court's annual *share of other cases converted* as the instrument (see the first stage in Table 5, column (3)). All of the regressions contain the full set of controls and fixed effects used in column (2) of Table 5. Standard errors are clustered at the Court-year of judgment level.

^{*} p < 0.1, ** p < 0.05, *** p < 0.01

Appendix

Table A.1: The share of Sauvegarde filings does not depend on the Court's past and present conversion rates

Dependent variable:	Share of Sauvegarde filings	
	in year t	
	(1)	(2)
Share of cases converted		
in year t	0.0103	
	(1.55)	
in year $t-1$		-0.0117
		(-1.60)
Annual local-level control variables		
Share of direct liquidations	0.0846***	0.0921***
	(2.85)	(2.74)
Unemployment rate	0.0308	-0.0830
	(0.13)	(-0.32)
Ln(#bankruptcy filings)	-0.0268*	-0.00968
	(-1.95)	(-0.64)
Court fixed effects	Yes	Yes
Year fixed effects	Yes	Yes
Observations (Court \times Year)	1,042	895
Adjusted R-squared	0.086	0.077

t statistics in parentheses.

The assignment to Courts is not random, but depends on the firm's location. We test in Table A.1 whether the share of Sauvegarde filing depends on the Court's track-record of conversion rates. The dependent variable *Share of Sauvegarde filings* is the ratio of Sauvegarde filings to all Sauvegarde and RJ filings at time t. The regressions are estimated at the Court level. Column (1) includes the years t=2010 to 2018, and column (2) t=2011 to 2018.

^{*} p < 0.1, ** p < 0.05, *** p < 0.01.

Table A.2: The probability of entering Sauvegarde does not depend on the Court's past and present conversion rates

Dependent variable:	Filing for Sauvegarde in year t	
	(1)	(2)
Share of cases converted		
in year t	0.00215	
	(0.26)	
in year $t-1$		-0.00882
		(-0.84)
Ln(#employees)	0.00970^{***}	0.00939***
	(5.14)	(4.88)
Age(> 5 years old)	0.0108***	0.00973***
	(3.08)	(2.63)
Zombies	-0.0153***	-0.0162***
	(-3.89)	(-3.91)
Fixed asset/asset	-0.0198***	-0.0176**
	(-2.62)	(-2.23)
Financial asset/fixed asset	0.0697***	0.0703***
	(6.50)	(6.27)
Total debt/asset	-0.0212***	-0.0221***
	(-7.81)	(-7.56)
Supplier debt/debt	-0.0322***	-0.0250**
	(-3.16)	(-2.31)
Legal-status dummies	Yes	Yes
Court fixed effects	Yes	Yes
Industry \times Year-of-judgment fixed effects	Yes	Yes
Observations (Firms)	18,004	$16,\!485$
Adjusted R-squared	0.765	0.770
t statistics in parentheses		

t statistics in parentheses.

The assignment to Courts is not random, but depends on the firm's location. We test in Table A.2 whether the probability that a firm enter Sauvegarde depends on its Court's track-record of conversion rates. The dependent variable $Filing\ for\ Sauvegarde$ is 1 if the firm files for Sauvegarde at t and 0 if it files for RJ. The regressions are estimated at the firm level. Standard errors are clustered at the Court-year of judgment level. Column (1) includes the years t=2010 to 2018, and column (2) t=2011 to 2018.

^{*} p < 0.1, ** p < 0.05, *** p < 0.01.